FACT BOOK

Ninth Edition

December, 2002 Prepared by the Office of the Executive Vice President

PREFACE

PREFACE

The Office of the Executive Vice President is pleased to provide the Texas Tech University Health Sciences Center with a Fact Book. This edition is the ninth annual issue produced by this office as a service to the Health Sciences Center.

We offer this Fact Book as a means of providing a common set of data which will be readily available to decision-makers throughout the Health Sciences Center. We hope that the Fact Book will also aid in achieving the institution's goal of providing the highest standard of excellence in higher education while pursuing continuous quality improvement, stimulating the greatest degree of meaningful research, and supporting faculty and staff in satisfying those whom we serve.

This Fact Book can be accessed on-line at the TTUHSC web page, www.ttuhsc.edu.

We encourage and invite comments, reactions, suggestions and corrections as a means of improving future issues.

TABLE OF CONTENTS

TABLE OF CONTENTS

PREFACE TABLE OF CONTENTS HISTORY

SECTION I

ORGANIZATIONAL CHARTS

- A. Organizational Chart Health Sciences Center
- B. Organizational Chart Executive Vice President
- C. Organizational Chart Vice President for Operations & Student Support Services
- D. Organizational Chart Vice President for Health Policy
- E. Organizational Chart Vice President for Health Care Systems
- F. Organizational Chart Vice President for Rural & Community Health
- G. Organizational Chart Vice President for Information Technology / Chief Information Officer
- H. Organizational Chart Assoc. Vice President for Research & Assoc. Dean for Research and the Graduate School
- I. Organizational Chart Graduate School of Biomedical Sciences
- J. Organizational Chart School of Allied Health Sciences
- K. Organizational Chart School of Medicine
- L. Organizational Chart School of Nursing
- M. Organizational Chart School of Pharmacy

SECTION II PROGRAMS

A. Academic Programs by Campus

SECTION III STUDENTS

- A. Enrollment Trends
- B. Enrollment Trends by School
- C. Enrollment by Campus
- D. Enrollment by Ethnicity & Gender (Total Enrollment)
- E. Enrollment by Ethnicity & Gender (By School)
- F. Graduate Specialties
- G. Pass Rates (By School)
- H. Financial Aid Information
- I. Degrees Awarded by Academic Year
- J. Degree Recipients by Sex/Ethnicity

SECTION IV RESIDENTS

- A. Enrollment Statistics for Residency Programs (School of Medicine)
- B. Enrollment Statistics for Residency Programs (School of Pharmacy)
- C. Resident Distribution (School of Medicine)
- D. Resident Distribution (School of Pharmacy)

SECTION V PERSONNEL

- A. Employee Information
- B. Faculty Count
- C. Non-Instructional Staff Count
- D. Faculty & Staff History

SECTION VI LIBRARY

A. Summary of Library Holdings

SECTION VII		FINANCIAL		
A. B. C.	Current Funds Revenues Current Funds Expenditures Operating Budget History			
SECTION VIII		RESEARCH		
A.	Research Awards			
SECTION IX		SPACE		
A. B. C.	Facilities Inventory Report Leased Space Report Campus Maps			
SECTION X		ALUMNI		
A.	A. Geographic Distribution of Alumni by School			
SECTION XI		MEDICAL PRACTICE INCOME PLAN		
A.	MPIP			
SECTION XII		PERFORMANCE MEASURES		
A.	Performance Measures			

HISTORY

The Texas Tech University School of Medicine was created by the 61st Texas Legislature in May, 1969 as a multi-campus institution with Lubbock as the administrative center and with regional campuses at Amarillo, El Paso, and Odessa. In 1979, the charter was expanded to become the Texas Tech University Health Sciences Center (TTUHSC), leading the way for establishment of the Schools of Nursing, Allied Health and the Graduate School of Biomedical Sciences. In 1993, the legislature authorized the establishment of a Pharmacy School to be located in Amarillo, with the Lubbock campus offering the first two years of the standard pharmacy curriculum, and the Amarillo campus offering the final four years of the standard curriculum leading to the Pharm. D. degree. In addition, Allied Health programs were also expanded to Amarillo and the Permian Basin. The five schools are committed to regionalized, multi-campus educational experiences, and to the related biomedical research, graduate studies, patient care and community service required of a health sciences center. A primary effort is made to achieve a balanced group of students with qualified minority students, diverse age groups, and heterogenous backgrounds in educational and life experiences. A special effort is made to recruit applicants from West Texas and from rural and border communities.

The Health Sciences Center has as its major objectives the provision of quality education and the development of academic, research, patient care, and community service programs to meet the health care needs of the 108 counties of West Texas, which comprise 48% of the land mass and 12.5% of the population of the total state. This 131,000 square mile service area and population of 2.6 million has been, and remains highly underserved by health professionals and accessible health care facilities, despite the substantial and meaningful contribution made by our institution. Demographic shifts in West Texas populations, as well as socioeconomic and epidemiologic characteristics of its subgroups, create major and specific demands for service. While education of students and residents remains the primary focus of the institution, there has been an important impact on the health status of West Texas. The lack of a single locus of population density has resulted in the regionalization of medical and health care education and patient care on four geographically separated campuses. In providing an excellent quality undergraduate, graduate, and continuing health professional education at each site, the health needs of the larger community have been better met and relevant indices of health status demonstrate significant improvement.

The growing evidence confirms that the TTUHSC School of Medicine is accomplishing its mission of educating and placing practicing physicians in West Texas. Over 20% of the physicians currently practicing in West Texas are Texas Tech medical school or residency graduates. Our Schools of Nursing and Allied Health continue their impact on the health care needs of West Texas, with most of their graduates remaining in West Texas to pursue their chosen profession. The School of Pharmacy's charter class graduated in May, 2000. 52 of the total 54 graduates sat for and passed the national licensing examination and the Texas law examination. Of those 52 graduates, 51 have chosen to practice or pursue postdoctoral residency training programs in the State of Texas. The remaining 2 graduates did not take the licensing examination in Texas and are pursuing postdoctoral residencies in Alabama.

TTUHSC is a component of the Texas Tech University System. The President of TTUHSC reports to the Chancellor, who is the Chief Executive Officer of the System. The Chancellor and the President are responsible to the Texas Tech University Board of Regents, which

sets overall policy for the Texas Tech University System, Texas Tech University, and TTUHSC. The current members of the Texas Tech University Board of Regents are as follows:

Board Member	Term Ends	<u>Hometown</u>
J. Robert Brown, Chair	Jan. 31, 2007	El Paso, Texas
Carin M. Barth	Jan. 31, 2005	Houston, Texas
C. Robert "Bob" Black	Jan. 31, 2007	Horseshoe Bay, Texas
E.R. "Dick" Brooks	Jan. 31, 2005	Dallas, Texas
John W. Jones	Jan. 31, 2003	Brady, Texas
Nancy E. Jones, Vice Chair	Jan. 31, 2003	Abilene, Texas
David R. Lopez	Jan. 31, 2007	Austin, Texas
Brian C. Newby	Jan. 31, 2005	Austin, Texas
J. Michael Weiss	Jan. 31, 2003	Lubbock, Texas

The Deans of the Schools of Medicine, Nursing, Allied Health, Pharmacy and the Graduate School of Biomedical Sciences report to the Chief Executive Officer of the Health Sciences Center. Administrative governance and authority of the medical school is situated at Lubbock, and the Dean, as Chief Academic Officer, is fully responsible for the conduct and maintenance of quality educational experiences and related academic and clinical programs offered by the Texas Tech University Health Sciences Centers at Amarillo, El Paso, and Odessa. The Regional Deans of Medicine at Amarillo, El Paso, and Odessa are responsible to the Dean of the School of Medicine in Lubbock for academic programs enabling the Dean to maintain quality assurance in the academic program. The Schools of Nursing and Allied Health utilize the same administrative mode. Regional Deans of Allied Health in Amarillo and Odessa and a Regional Dean of Nursing in Odessa report directly to their respective Deans in Lubbock. This regional concept allows the Schools to establish and operate student education programs, physician residency training programs, continuing education programs, and outreach programs that have proven to be a vital factor in the placement of graduates in practice sites in West Texas, and to support the practice of medicine, nursing and allied health in this vast area. The Dean of Pharmacy is located in Amarillo and reports to the Chief Executive Officer. Regional Deans of Pharmacy are located in Lubbock and Dallas, and report to the Dean of Pharmacy.

Recognizing a need for an Institutional Clinical Compliance Program, a central office was established in 1996 for all compliance endeavors for Texas Tech University Health Sciences Center. The compliance program, approved by the Board of Regents, was developed and implemented to ensure compliance with all applicable standards, including, but not limited to, professional fee reimbursement, the Centers for Medicare/Medicaid (CMS), formerly known as the Health Care Financing Administration (HCFA) regulations, CHAMPUS, Medicare and Medicaid. The plan includes definition of accountable and responsible persons, audit programs, special investigations, education, and integrated compliance activities. A special telephone number is maintained within the Health Care Systems office to support TTUHSC's effort to provide the highest quality of care, and to assist in identifying non-compliance or other concerns. Under the office of Health Care Systems, an Institutional Compliance Officer and a Deputy Compliance Officer were designated. At each campus, the compliance functions

are carried out by Assistant Compliance Officers under the direction of the Regional Deans. Operational compliance responsibilities are delegated to the Regional Deans and the Chairpersons of the individual departments. A Compliance Advisory Committee, comprised of the Regional Deans, the Institutional Compliance Officer, the Assistant VPs for Fiscal Affairs, and a legal counsel representative provide oversight and guidance for the program. A summary report of all compliance activities is provided to the Advisory Committee quarterly, and is subsequently forwarded to the President. The Compliance Advisory Committee, as well as the whole compliance program, are under the direction of the President.

An institutional philosophy that further supports quality services to the students, patients, faculty and staff was enhanced in the fall of 1990. The thrust of the initiative is three-fold: provide customer service skills training to employees, assist departments in quality improvement efforts, and recognize individuals and teams for excellence in quality service. The initiative is called SERVICE plus. The customer awareness program of SERVICE plus helps employees identify who they serve and to understand and exceed the needs and expectations of these constituents. System-wide, over 8,500 employees have attended the introductory customer awareness course. Quality Service & Professional Development, a central services office of Texas Tech, certifies faculty and staff instructors for the three levels of the customer service training. These instructors are volunteers who teach these classes in addition to their regular duties at the health sciences center and the university.

The Office of Quality Service was created in 1993 to serve as an advocate and focal point for customer service issues. The Training Department merged with the Office of Quality Service in March, 2002 to provide a unified focus for training and development at Texas Tech. The newly merged department was named Quality Service & Professional Development to reflect the combined mission. QSPD supports the educational mission of Texas Tech by partnering with individuals and departments at the university and the health sciences center to meet individual and organizational needs and support goals of excellence in quality and service.

The department provides services in four key areas: internal consulting, employee and organizational development programs, business systems and compliance training, and customer service training and recognition programs. QSPD works with departments and top leadership to focus on systematic problem-solving to remove barriers to quality service and improve the service systems affecting internal and external customers.

The department also coordinates an annual, system-wide quality service recognition program, the Texas Tech Quality Service Award of Excellence the staff of the University and the Health Sciences Center. The Texas Tech Quality Service Award and the Chancellor's Award of Excellence programs were kicked off in December, 1996. Employees who have been continuously employed at Texas Tech in a benefits-eligible position for two years, who have completed the SERVICE plus educational program, and who demonstrate excellence in service can be selected as Quality Service Award winners or Chancellor's Award of Excellence winners. Honorees receive a plaque, certificate, and a monetary award. The Quality Service Award is \$500, and the Chancellor's Award of Excellence in Quality Service is \$1,500. Individuals and teams are recognized in an annual ceremony hosted by the Office of the President and the Office of the Chancellor. The nomination process begins each fall. Eligibility deadlines are based upon the employee's status as of September 1.

The Health Sciences Center is continually striving to make the institution and its programs the most cost effective possible. This has been particularly important for the past few years when this young institution has been growing and developing its programs. In 1985, general revenue made up more than 50% of the total operating budget of the Health Sciences Center. Now in fiscal year 2003, general revenue is approximately 25.5% of the total budget. Even though the Health Sciences Center has been able to sustain the growth of its schools and programs, adequate levels of state appropriated funds are essential to accomplish the central mission of providing health care education of the highest quality.

The Health Sciences Center is proud of the accomplishments that have been achieved by this institution. Some of these include:

SCHOOL OF MEDICINE

- Through June, 2002, the School of Medicine has graduated 2,326 physicians. Over the past ten years, approximately 58% of graduates have remained in Texas to complete residency training, and an average of 24% of School of Medicine graduates have remained in a Texas Tech program for residency training.
- Over twenty percent of the practicing physicians in West Texas are Texas Tech medical school and/or residency graduates.
- Over the past four years, an average of 51.6% of all medical school graduates have elected to enter the primary care specialties of Family Medicine, Internal Medicine, Obstetrics and Gynecology, and Pediatrics. In 2002, 45% of graduates elected primary care specialties.
- Each of the four TTUHSC campuses has been shown to place the majority of its program graduates who stay in West Texas within a 75-mile radius of the campus. The four campus system, therefore, has a positive impact on the geographic distribution of physicians throughout West Texas.
- In the summer of 1998, the School of Medicine began its joint venture with the College of Business Administration for a combined MD-MBA program, one of only two four-year programs in the country. Each year, 8-10 first-year students are admitted into the program. In June, 2001, the School of Medicine graduated its first three MD-MBA students, and six additional graduates completed the combined degree program in May, 2002.
- The four campuses of the School of Medicine operate 28 individually accredited residency programs and 5 fellowship programs in West Texas. As of September, 2002, these programs had 500 total residents in training, including 18 fellows, of which 307 (61%) were in primary care fields of Family Practice, Internal Medicine, Med/Peds, OB/GYN and Pediatrics. Of

- the 307 total primary care residents in training, 89 are specifically in Family Practice. The 28 residency programs have 151 first year trainees, and will graduate approximately 151 residents and fellows in 2003.
- The four campuses operate a total of 34 clinical departmental units and numerous clinical services and education programs which were previously unavailable in the West Texas region. A partial list of specialty services includes: Care for Women and Infants, including perinatal care and neonatal intensive care (four campuses), Pediatric subspecialty services and intensive care (four campuses), trauma centers and emergency medicine (two campuses), neurology and neuroscience centers (two campuses), a center for pain treatment and research, a regional burn center, a center for Alzheimer's disease, a cancer center and a program for bone marrow transplantation, a border community breast care program, and a rural community mobile mammography program. Recognition has been received for research in such areas as cardiovascular disease, alcohol toxicity, reproductive biology, steroidogenesis, and sick building syndrome.
- The patient care programs of the School of Medicine serve as the base for clinical education of medical students and residents, the base for clinical research and as a major source of care for citizens of West Texas. In fiscal year 2002, the combined four campuses of the School of Medicine provided 607,325 clinical visits of care to 228,816 ambulatory patients. The School also served 49,268 inpatients in its affiliated hospitals. The four campuses provided 308,216 clinical visits of charity care to 86,861 patients valued at \$58,042,893.

GRADUATE SCHOOL OF BIOMEDICAL SCIENCES

- The Graduate School of Biomedical Sciences was established in 1991 to coordinate the training of biomedical scientists in M.S. and Ph.D. programs operating in the School of Medicine since 1972. It provides educational opportunities for students from this region who seek research careers in the biomedical sciences to advance our knowledge about normal and diseased conditions in humans.
- The Graduate School of Biomedical Sciences currently has eight graduate programs, with a Fall, 2002 enrollment of 84 students. The School has graduated 61 M.S. and 118 Ph.D. students since 1972. Some graduates of these programs work in private industry, however, most hold postdoctoral fellowships and faculty positions at major medical schools throughout the United States and abroad.
- The M.D./Ph.D. combined degree program has graduated six M.D./Ph.D. students, and has four students currently enrolled. GSBS graduated their first husband and wife team in May, 2002, awarding both with an MD/PhD degree.

SCHOOL OF NURSING

- The School of Nursing began in 1979 with the development and accreditation of the Continuing Nursing Education (CNE) Program. The TTUHSC School of Nursing CNE Program was the first nationally accredited program in the State of Texas. It continues today to meet the needs of West Texas nurses with timely topics made available to rural health areas.
- Since its inception, the School of Nursing has planned its degree programs to meet the needs of West Texas. Baccalaureate students were admitted in Lubbock in 1981, and two years later in the Permian Basin. The baccalaureate program is also available to the Hill Country. The Master of Science in Nursing program enrolled its first students in 1988. Today, there are graduate level offerings in administration, education, five advanced practice areas, post-masters certifications, a collaborative advanced practices program with the University of Texas at Tyler, and a collaborative Ph.D. program with Texas Women's University.
- School of Nursing has become a nationally recognized leader in geriatric education, partnering with other disciplines in the Health Sciences Center and providing state-of-the-art research education, and practice experiences at the new Mildred and Shirley L. Garrision Geriatric Education and Care Center. The School of Nursing received the top national award for Exceptional Baccalaureate Curriculum in Gerontologic Nursing from the Hartford Institute for Geriatric Nursing in collaboration with the American Association of Colleges in Nursing.
- Nurse-managed Nursing Practice arrangements provide primary care services to underserved populations in Lubbock and Odessa.
 - The Wellness Center serves residents in East Lubbock within a medically-underserved area. The non-profit nurse-managed clinic, located at 3703 Avenue A, provides essential health care to nine Lubbock economically deprived census tracts. Medical oversight is provided by TTUHSC Departments of Family Medicine and Internal Medicine. The clinic also serves as a clinical learning site for students. Goals of the Wellness Center include:
 - Provide primary care services and disease management programs for obesity, hypertension, diabetes and asthma;
 - Conduct a comprehensive health education program targeted at obesity, hypertension, diabetes and asthma;
 - Collaborate with Lubbock ISD to recruit disadvantaged students into health care careers;
 - Provide clinical experiences for SON graduate and undergraduate students in Wellness Center areas;
 - Evaluate outcomes of the nurse-managed primary care services; and
 - Implementation of the Senior House Calls program.

- The Permian Basin Nursing Center is a nurse-managed primary health care facility. It is housed in the Texas Tech Health Center on the Odessa campus. Services are provided by nurse practitioners that also teach at the TTUHSC School of Nursing. Another graduate faculty member provides medical care management. A team that treats the patient with compassion, concern, commitment and competence provides health care. The providers collaborate with a primary care physician toward providing a variety of health services that include:
 - Immunizations
 - Vision and hearing screenings
 - Pre-employment and school/sports physicals
 - Women's and men's health care
 - Texas Health Steps
 - Head Start Physicals
 - Health education
 - Geriatrics
 - Medical Case Management
- The Graduate Program offers master's, post-master's and doctoral programs:
 - Master of Science in Nursing with a focus on Education or Administration in conjunction with a clinical focus in Community Health or Gerontics;
 - Master of Science in Nursing/Master of Business Administration in collaboration with Texas Tech University College of Business Administration;
 - Advanced Nursing Practice Tracks at both master's and post-master's levels:
 - -- Family Nurse Practitioner
 - -- Acute Nurse Practitioner
 - -- Pediatric Nurse Practitioner
 - -- Geriatric Nurse Practitioner
 - Collaborative program with the University of Texas at Tyler School of Nursing offering all the Advanced Nursing Practice Tracks
 - Collaborative Ph.D. program with Texas Women's University
 - Spring 2003 implementation of a sub-series master's track in Clinical Research Management
 - Classes offered in Lubbock, Odessa, Tyler and the Hill Country using a variety of distributive methods including interactive television and web-based technology
 - Greatest percentage of enrollment increase in the Education track due to scholarships provided by a Department of Labor grant.

- The Research Program offers assistance to faculty and students in conducting research, as well as applying for external and internal funding. Only 61% of School of Nursing funding in AY 2002 was from the state. The remainder is from the practice plan, grants, contracts and endowment funds. The Strategic Plan of the School of Nursing includes increasing extramural funding through research and grants.
- The School of Nursing is moving toward a research mission, as is all of TTUHSC. Many initiatives are underway to improve the research enterprise. Within the School of Nursing, grant and research funding have increased substantially. Major grant proposals submitted in AY 2002 totaled approximately \$6,000,000. Approximately \$3,000,000 was captured in federal, state and local grants.
- Nine extramural grants are in development for AY 2003 funding through the Research and Practice Program. Grant application programs include the funding agencies of B. Kommen Foundation, Abell-Hanger Foundation, Robert Wood Johnson Foundation, The CH Foundation, Texas Higher Education Coordinating Board, Helene Fuld Foundation, Health Resources and Services Administration in the United States Department of Health and Human Services, and the U.S. Department of Labor.

SCHOOL OF ALLIED HEALTH SCIENCES (formerly School of Allied Health)

- The School of Allied Health Sciences offers fourteen different doctoral, masters and baccalaureate health professions degree programs in the rehabilitation sciences, clinical laboratory sciences, speech, language and hearing sciences, and disciplines related to primary care. With a Fall 2002 enrollment exceeding 600 students on four campuses (Lubbock, Amarillo, Odessa and Midland), it is the largest School of Allied Health Sciences in Texas, and one of the most diverse and fastest growing institutions of its kind in the nation. The School has successfully developed and implemented ten new or upgraded academic degree programs since 1998. These programs are already producing their first cohorts of highly qualified allied health professionals who are serving the people of West Texas, the state and the nation.
- Academic degree programs offered include Doctor of Audiology (Au.D.); Doctor of Science in Physical Therapy (Sc.D., PT); Master of Science degrees in Molecular Pathology, Rehabilitation Science, and Speech-Language Pathology; professional Masters' degrees in Athletic Training (MAT), Occupational Therapy (MOT), Physical Therapy (MPT), Physician Assistant Studies (MPAS), and Rehabilitation Counseling (MCR); and Bachelor of Science degrees in Clinical Laboratory Science, Communication Disorders, Clinical Support Services Management, and Emergency Medical Services Management.

- To increase educational access to allied health professionals who are serving communities throughout rural West Texas and the state, some programs rely extensively on non-traditional formats or distance education technologies. The Sc.D., PT employs a unique combination of weekend clinical clusters in communities around the state, that are supported by distance education technology, as well as short, intensive periods on campus, to offer practicing Physical Therapists the opportunity to achieve advanced clinical skills and competencies while maintaining their practice. The M.S. in Rehabilitation Science provides an internet-based opportunity for baccalaureate degreed PT's, OT's and other health professionals to upgrade their knowledge and skills, without leaving their communities. Similarly, the Master of Rehabilitation Counseling provides an opportunity for vocational rehabilitation counselors of the Texas Rehabilitation Commission, other State agencies and within the private sector to obtain their professional credentials while continuing to serve their clients. Bachelors of Science in Emergency Medical Services Management and Clinical Support Services Management provide web-based baccalaureate opportunities for graduates of community college Associate of Applied Science programs to prepare for career ladder progression, while continuing employment within their communities.
- With the Summer 2002 session, the School admitted its first cohort of students into its "first-in-the-nation" Master of Science in Molecular Pathology program. This program, which is supported by extensive institutional investments in a state-of-the-art "gene-testing" laboratory, offers students the theoretical knowledge and technical skills needed by molecular diagnostics and forensics laboratories within the state and throughout the country.
- In addition to its fourteen different degree programs, all of which are accredited for the maximum periods allowable by their respective accrediting bodies, the School operates two Centers that have been approved by the TTUHSC Board of Regents:
 - The Center for Brain Mapping and Cortical Studies, within the Department of Speech, Language and Hearing Sciences, seeks to integrate and support cross-disciplining efforts in research, teaching and patient care that are aimed at increased understanding of the human nervous system and enhanced treatment of neural pathology.
 - The Center for Clinical Rehabilitation Assessment within the Department of Rehabilitation Sciences consists of three clinical research laboratories (Gait Evaluation Laboratory, Balance Assessment Laboratory, and Energy Cost Assessment Laboratory), and integrates and promotes interdisciplinary research and clinical services in the Rehabilitation Sciences.
- Personnel shortages continue in many of the Allied Health professions. Shortages are most acute in the clinical laboratory sciences, and for speech-language pathologists, audiologists and physician assistants. Increasing demands for physical

therapists and occupational therapists are projected for the foreseeable future to meet the needs of an aging population. Similarly, the demand for certified and licensed athletic trainers is expected to grow dramatically within our society.

- The School has an active faculty development program to encourage and provide financial support for faculty who participate in doctoral studies. With critical, national shortages of doctorally prepared faculty in the School's disciplines, this "grow your own" approach continues to strengthen the knowledge, skills and abilities of our faculty.
- The name of the School was changed to Allied Health Sciences in December, 2002 to bring the School's name into alignment with all other similar schools in Texas, which reflects more accurately the increased diversity and scope of academic degree programs offered.
- Departments within the School of Allied Health Sciences include:

<u>Laboratory Sciences and Primary Care</u>

M.S., Molecular Pathology

Master of Physician Assistant Studies (M.P.A.S.)

B.S., Clinical Laboratory Science

B.S., Emergency Medical Services Management

Rehabilitation Sciences

Doctor of Science (Sc.D.) in Physical Therapy

M.S., Rehabilitation Science

Master of Athletic Training (M.A.T.)

Master of Occupational Therapy (M.O.T.)

Master of Physical Therapy (M.P.T.)

Master of Rehabilitation Counseling (M.R.C.)

B.S., Clinical Support Services Management

Speech, Language and Hearing Sciences

Doctor of Audiology (Au.D.)

M.S., Speech-Language Pathology

B.S., Communication Disorders

SCHOOL OF PHARMACY

- Texas Tech University Health Sciences Center School of Pharmacy was established in 1993 to offer the degree of Doctor of Pharmacy (Pharm.D). The School began accepting applications and enrolled its first class of 63 students in the fall of 1996. Each fall since 1996, the School has enrolled a new class. The founding class graduated in May, 2000.
- The School's vision statement reflects the changing responsibilities of the pharmacist and the role of the educator in the process. The School is learner-centered, collegial in nature, and uses state-of-the-art technology to cultivate practitioners dedicated to providing a high standard of care for their patients. The curriculum is based around a problem-based learning model and provides a stimulating and innovative cooperative educational environment.
- In addition to the traditional Pharm.D. program, the School also provides a non-traditional Pharm.D. program geared toward the practicing bachelor level pharmacist, as well as a Ph.D. program in the basic pharmaceutical sciences.
- In June of 2000, the American Council of Pharmaceutical Education (ACPE) granted the School full accreditation status.
- To provide significant and varied clinical experiences during the last two years of the curriculum, students are assigned to clinical rotations in Amarillo, Lubbock, El Paso and Dallas/Fort Worth.
- The School is committed to providing West Texas with innovative pharmaceutical care. The faculty and residents of the School provide patient care through various contracts with external health care institutions including hospitals, community pharmacies, nursing homes, clinics and the Texas Department of Criminal Justice.
- The School has opened four pharmacies and has a fifth under construction. Developed as model teaching pharmaceutical care pharmacies in Texas Tech clinics, these pharmacies emphasize comprehensive pharmaceutical care. The pharmacies include:

• Amarillo: Texas Tech Clinic

Dallas: Texas Tech Pharmacy at Central Dallas Ministries Clinic

• El Paso: Texas Tech Clinic

• Lubbock: International Pain Center Pharmacy

Medical Office Building Pharmacy Southwest

• In addition to its direct patient care initiatives, the School supports a significant research program. The School of Pharmacy building houses approximately 35,000 square feet of laboratory space. Current efforts include research targeted

at drug delivery, drug metabolism, blood brain barrier, cancer, immunology, molecular biology, pharmaceutics pharmacokinetics and pharmacoeconomics. The School has received significant research grants and contracts, including six AACP New Investigator Awards and six NIH grants. The annual Marsh Lectureship brings world renowned research experts in neuroscience and addiction to visit the School and give invited lectures to the TTUHSC Amarillo campus.

- The School has two research centers, Vascular Biology and Cancer, and participates with the School of Medicine Amarillo faculty in a new university designated Research Center of Excellence in Women's Health.
- The School's Dallas/Fort Worth campus relocated to the North Texas Veterans Affairs Medical Center in Dallas in July 2002. The VA totally renovated a building to house the School. The facility will be expanded by an additional 3,000 square feet in 2003 to allow for case study rooms, additional faculty offices, and a student lounge.
- The School has clinical affiliations with some of the leading chain and independent pharmacies and hospitals throughout its four-campus region.

HEALTH CARE SYSTEMS

During the 1993 Legislative session, the Texas Legislature established a Correctional Managed Health Care Advisory Committee (CMHCAC) and charged it with developing a managed health care delivery system to provide health care to Texas Department of Criminal Justice (TDCJ) offender-patients. The Committee established a contract with TTUHSC to provide health care for the TDCJ facilities in the Western part of the state. Of the approximately 130,000 inmates housed in TDCJ facilities, the Western sector has approximately 32,000 beds in 28 facilities at 19 sites. Included is a 550-bed psychiatric hospital located in Lubbock which opened in July 1995. A tertiary medical/surgical prison hospital adjacent to the psychiatric hospital opened September, 1996 with medical/surgical care provided by the TTUHSC School of Medicine. TTUHSC is responsible for providing ambulatory care at the TDCJ facilities, developing Preferred Provider Networks and operating a telemedicine program. In addition, TTUHSC is responsible for contracting with the local community hospitals and staffing new facilities. During the 1995 Legislative session, the Texas Legislature expanded the CMHCAC role allowing it to contract with other state agencies to provide them with managed care services. As a result of this action, effective September 1, 1995, TTUHSC began providing managed health care services to five Texas Youth Commission (TYC) facilities, with approximately 1,000 youth located in Brownwood, Pyote, Sheffield, Vernon, and El Paso. During the 1999 Legislative Session, the Committee was renamed the Correctional Managed Health Care Committee (CMHCC) and three public members were added. Additionally, the Committee's oversight and compliance roles were strengthened.

Psychiatry support for TDCJ was moved to TTUHSC on January 1, 1996, with TTUHSC providing the mental health care in West Texas. Pharmacy services for the TDCJ contract are provided through a central contract managed by the TTUHSC School of Pharmacy in Amarillo.

The role of the correctional telemedicine program is to provide specialty consults for the TDCJ inmates by connecting correctional unit clinics with medical school consultants at TTUHSC in Lubbock. It reduces backlog in needed specialty clinics and initiates a referral pattern to the TTUHSC specialists who service the prison hospitals. The telemedicine program has also been a public safety tool by reducing the need to transport inmates from prisons to receive specialty care. The correctional telemedicine system is located in 15 of the 28 prison units served by TTUHSC. With deployment of telemedicine in the larger units and at sites with multiple prison units, 92% of the inmates served by TTUHSC have telemedicine access.

In October, 1995, Correctional Health Services was re-designated as the Office of Managed Health Care. This office was given the responsibility for all TTUHSC managed care activities, including contracting with private and government payers to provide medical services to patients and for developing new lines of business. In order to more effectively contract for health care business, this office created a physician group practice organization with a private, non-profit status, which was named Texas Tech Physician Associates (TTPA). This physician organization became a partner in a health maintenance organization (HMO) called Texas Universities Health Plan (TUHP). TUHP was offered to State of Texas and higher education employees, retirees and dependents in Lubbock and several surrounding counties. Participation in TUHP at risk programs ended in the Fall of 2002, and TTPA will now focus more intensively on the role of health services provider. Additionally, this office spearheaded the development of several new lines of business for TTUHSC and participating community physicians. These products include Texas Healthy Kids, the Children's Health Insurance Program (CHIP), and a health plan for TTUHSC residents and their dependents. This office also coordinates the participation of all four TTUHSC campuses in the Texas Department of Health's women and children's health initiatives in West Texas through the Title V Program. In recognition of the continued expansion in the correctional and managed health care areas, the office was reorganized and renamed the Office of Health Care Systems in December, 1999.

Other initiatives for Health Care Systems (HCS) include:

- Local contractual agreements with Lubbock Regional MHMR and El Paso MHMR;
- Responsibility for case management activities for high risk pregnant women and children participating in Medicaid or Title V Programs;
- Management of TTUHSC's marketing efforts;
- Provision of onsite health services for the 500-bed Ector County Jail;

- Management of the TTUHSC Mobile Mammography program, which focuses on providing breast screening to the citizens
 of West Texas through mammography and clinical breast examinations. The Mobile Mammography clinic is accredited
 by the American College of Radiology and certified by the Texas Department of Health and the Food and Drug
 Administration.
- HCS supports the concept of localized delivery of outpatient-based health care through ventures such as Texas Tech Medical Center Southwest (TTMCSW), Southwest Lubbock Surgery Center, and the Laser Vision Institute. Located in the former Southpark Hospital campus, TTMCSW offers area consumers easy access to a broad range of primary care and the latest in outpatient surgical technologies.
- HCS supports, maintains and finances the Institutional Compliance Office for all Federal health care programs for all four campuses. The Institutional Compliance Office is an integral part of Health Care Systems and is considered to be a top priority of the President of TTUHSC.
- Developing and managing the Team Choice provider network.
- HCS assumed management of the Lubbock County Medical Examiners Office (LCME) in January, 2001. The LCME Office investigates deaths in Lubbock County and performs autopsies upon request for approximately 80 West Texas counties.
- The International Forensic Sciences Institute of the Texas Tech University System is being managed by Health Care Systems. The development of the Forensic Institute is presently being guided by an advisory group. Membership is composed of outstanding and dedicated professionals representing the general academic campus, the health sciences center, the law school and various community representatives. The advisory group will be developing goals, specific programs and implementation plans for the Institute. The purpose of the Institute is to be a world class center that integrates the disciplines or forensic sciences through academic programs, research, training and service.

RURAL AND COMMUNITY HEALTH

Texas Tech University Health Sciences Center continues its longstanding commitment to rural health through the Office of Rural and Community Health. This office is charged with coordinating the institutional rural health projects of TTUHSC, as well as assisting with the creation and implementation of sound rural health policies. The Office of Rural and Community Health also acts as a rural health information clearinghouse and works closely with communities across the 108 county TTUHSC service area.

The Office is responsible for several priority initiatives of the Texas Tech University Health Sciences Center.

- **Rural Health Initiative** With dedicated funding from the 77th session of the Texas Legislature, the Office of Rural and Community Health is developing a project to enhance the number of future health care providers for the vast West Texas region it serves. The project will develop new programs, as well as leverage existing efforts to focus on creating a greater interest in K-12 and undergraduate students pursuing health care careers with service in rural areas. The program will also work to support existing health care providers in West Texas and to develop practical approaches to rural health and economic issues through research. Efforts include health care job fairs, scholarships, rural preceptor experiences, continuing training support for rural practitioners, and rural health services research projects.
- Area Health Education Center (AHEC) Many of the concepts developed under the Rural Health Initiative will be expanded across the full TTUHSC service area (which comprises the western half of Texas) with Area Health Education Centers. TTUHSC is seeking funding from the Health Resources and Services Administration to establish these centers. This program will address health profession recruitment and retention in West Texas.
- Telemedicine The Office of Rural and Community Health, through its Center for Telemedicine, is responsible for all telemedicine activities of the institution. The Vice President for Rural and Community Health serves as the Medical Director for Telemedicine at TTUHSC. As one of the national pioneers of telemedicine, developing and expanding this state-of-the-art medical tool continues to be a priority of TTUHSC. From the inception of the TTUHSC telemedicine program in 1991 to its current heavy utilization in correctional units, the program remains on the cutting edge of telemedicine service, research, and education. Emerging technologies which allow telemedicine to be provided with the use of desktop computers and networks are opening the door for affordable expansion into rural communities, nursing homes, schools and other similar applications. TTUHSC telemedicine activities focus on serving as a resource for communities and providers interested in telemedicine, and assisting with the development of sound public policy on telemedicine.
- **Texas Journal of Rural Health** The *Texas Journal of Rural Health* is a quarterly journal published by TTUHSC. The only one of its kind in Texas and one of the few in the nation, the *Journal* focuses on quality articles, which address legitimate issues of rural health in areas such as policy, research, funding, and health care delivery. Any potential author is encouraged to submit relevant and current research studies, as well as legislative and health policy manuscripts.

INFORMATION TECHNOLOGY

Texas Tech University Health Sciences Center uses a wide range of information systems technologies to support its academic and service missions. The Information Technology Division supports all the regional campuses, associated clinics and the Health Sciences Center's outreach to rural communities and prison units of the Texas Department of Criminal Justice. The division is comprised of the Technology Services, Information Services and HealthNet departments.

The Technology Services and Information Services departments provide the institution with support services in the areas of PC support, server administration, networking, programming support, data management, and systems management. The scope of services include:

- Providing and supporting an ATM-wide area data network that supports all regional campuses and outlying clinics.
- Providing and supporting a high speed ATM network infrastructure at all campus locations.
- Providing institutional support for over 4,000 personal computers and terminals across all campuses through telephone support and actual hands-on repair and replacement. This covers both hardware and institutionally supported software.
- Providing access to computer-based training addressing software programs and other technologies for students, faculty and staff.
- Providing and supporting institutional data file storage, printing services, and e-mail services.
- Providing essential backup services of institutional data.
- Providing the institution with electronic security, cleanup and protection from outside intrusions and computer virus attacks.
- Providing and supporting Internet connectivity, both through dial-up services and through network connectivity on-site at each campus.
- Providing, designing and supporting WEB development for academic and clinical information.
- Providing support for institutional applications such as admissions, electronic test statistics, and contracting.
- Providing support, maintenance and backup of departmental servers.

HEALTHNET

Recognizing the need for our outreach programs, the Legislature provided funding for HealthNet, an integrated health care education and rural practitioner support network, to sustain the educational and clinical outreach support mission of the Health Sciences Center. HealthNet maintains three telecommunication networks, TechLink, MedLink, and ESN, to extend the resources of TTUHSC to West Texas communities and beyond through interactive telecommunications, distribution of accredited medical education, and extension of TTUHSC's academic programs.

TechLink

The TechLink network connects classrooms and conference rooms on all TTUHSC campuses. Using state-of-the-art compressed digital video and audio technology, the network provides live interactive capability among all campuses for research, administrative, teaching and other educational support activities. Carrying more than 13,282 event hours in fiscal year 2002, the network:

- maximizes the outreach and impact of limited faculty resources;
- provides quality undergraduate and graduate courses to students on all campuses;
- facilitates curriculum consistency and continuity; and
- reduces faculty and student travel among the campuses.

MedLink

The MedLink network utilizes compressed digital video and audio transmitted via terrestrial circuits to provide direct patient care and information to Texans. The MedLink network supports telemedicine activities through live interactive video consultations between medical specialists at all campuses of TTUHSC and primary care physicians, physician assistants, nurse practitioners and their patients in rural West Texas. The network facilitates full motion picture quality video interactions among all parties and the transmission of critical patient information including diagnostic data and images. The practice of medicine through telecommunication technologies has increased access to quality healthcare in underserved rural communities. The availability of telemedicine services plays a vital role in enabling the rural community infrastructure to remain viable and healthy.

• Educational Services Network (ESN)

The Educational Services Network is a videotape-based continuing education service. The ESN is supported by a comprehensive online learning management system. The ESN is used to extend the resources of health care facilities and professionals working in diverse health care areas. Over 200 hours of new continuing education and training programs are delivered to health care professionals and hospital staff annually. Continuing education programs are delivered via ESN to physicians, nurses and allied health professionals at more than 120 rural hospitals and clinics in all regions of Texas and Eastern New Mexico, with a national market of more than 275 hospitals and military sites throughout the Unites States. Extended accreditation periods and multiple cross-accreditation programming have increased the approved hours for healthcare professional disciplines to over 400 hours per year. Expanded programming, such as wellness, personal enrichment, safety, and patient and community education, has significantly added quality and value to the services offered. The use of the ESN has reduced professional isolation and has enabled practitioners to assimilate expert developments in their respective fields and to maximize the time they can devote to direct patient care. Studies have shown that regular use of continuing education and training programs has produced measurable increases in the quality and continuity of patient care in diverse healthcare settings.

LIBRARIES OF THE HEALTH SCIENCES

The Libraries of the Health Sciences, founded in 1971, exist to meet the curricular, research and patient care information needs of the students, faculty and staff of TTUHSC at Lubbock, Amarillo, El Paso and Odessa. By extension, the libraries also exist to meet the information needs of the larger biomedical and health care community of the 108 county West Texas service area of TTUHSC. The libraries, one at each of the four campuses, are staffed by 19 professional librarians, 2 administrative staff and 25 support staff. Professional librarians hold academic appointments in the School of Medicine's Health Communications Department and teach a variety of information management and computer courses to students of all degree programs within the HSC. The libraries of the TTUHSC system are fully computerized and share a common online catalog, as well as a variety of electronic databases. TTUHSC library users currently have access to over 2,000 electronic journals and over 4,000 electronic books. Through a proxy server, users may access this material from off-site locations as well. All four libraries have an electronic document reserve system and an electronic virtual reference librarian system to assist in the delivery of services to distance education students. The libraries currently have over 50 external contracts and service agreements in place throughout the urban and rural areas of West Texas, in order that we might provide biomedical information support to unaffiliated health care-related entities. In the fall of 1997, the three remote campus libraries at Amarillo, Odessa and El Paso added a significant number of hours of operation (nights and weekends) to expand opportunities for service to users. The Lubbock library hours are currently 105 per week. In the summer of 1998, the Lubbock library (Preston Smith Library of the Health Sciences) moved to a new 50,000 sq. ft. facility. It features 28 group study rooms for use by TTUHSC students, a 64-workstation computer lab and adequate space to consolidate all library collections in one location. The need for remote storage of resource material was thereby eliminated. In the Summer of 2000, the El Paso Library was named the Delia Montes-Gallo Library of the Health Sciences.

ORGANIZATIONAL CHARTS

TEXAS TECH UNIVERSITY **HEALTH SCIENCES CENTER** BOARD OF REGENTS Organizational Chart Mr. J. Robert Brown, Chair December, 2002 Mrs. Carin Barth Mr. C. Robert Black Mr. Dick Brooks Internal Audit Mr. John W. Jones Dr. Nancy E. Jones, Vice Chair Mr. David R. Lopez Mr. Brian C. Newby Mr. J. Michael Weiss General Counsel Institutional Advancement CHANCELLOR David R. Smith. M.D. **Cultural Diversity** Facilities Planning and Construction Customer Service & ACTING PRESIDENT Performance Improvement Elmo M. Cavin News & Publications Governmental Relations GRADUATE SCHOOL OPERATIONS & SCHOOL OF SCHOOL OF ALLIED SCHOOL OF NURSING SCHOOL OF MEDICINE OF BIOMEDICAL PHARMACY HEALTH SCIENCES STUDENT SUPPORT Alexia Green, Richard V. Homan, M.D. SCIENCES Arthur Nelson, Ph.D. Paul Brooke, Ph.D. **SERVICES** R.N., Ph.D. Dean Richard V. Homan, M.D. Dean VACANT Dean Dean Dean Vice President Pharmacy Practice Terry McMahon, ODESSA/MIDLAND Pharmaceutical Sciences **HSC Libraries** M.D. Dale Dunn, M.D. **ODESSA** Robin Satterwhite Barbara C. Pence. Ph.D. **HSC Relations** Associate Dean for Assoc. Dean for Sharon Cannon, Regional Dean Associate Vice President Student Services. Clinical Practice Educational R.N., Ed.D. for Research Occupational Therapy Registrar and Programs Regional Dean LUBBOCK Associate Dean for Physical Therapy Financial Aid Charles Seifert, Pharm.D. Bernell Dalley, Physician Assistant Research and the Development Steven Berk, M.D. Regional Dean Ph.D. Rehab Sciences Graduate School Alumni Regional Dean, Assistant Dean for Classroom Support AMARILLO Admissions & Amarillo Michael Hooten Student Affairs Regional Dean DALLAS Manuel de la Rosa, Richard Leff, Pharm.D. Rial Rolfe, Ph.D. M.D. Clinical Support Regional Dean Associate Dean for Regional Dean Services Mamt. Faculty Occupational Therapy El Paso Physical Therany Development Donald Loveman, LUBBOCK M D Athletic Training Regional Dean, Audiology Communication Disorders Odessa Clinical Lab Science **Emergency Medical EXECUTIVE** Anesthesiology Services Mgmt. VICE PRESIDENT Cell Biology & Biochemistry Molecular Pathology Elmo M. Cavin Occupational Therapy Dermatology Physical Therapy Emergency Medicine Rehab Counseling Family & Community Medicine Speech/Language Pathology Health Services Research Internal Medicine Microbiology & Immunology RESEARCH HEALTH CARE RURAL & INFORMATION HEALTH POLICY FISCAL AFFAIRS Neuropsychiatry & Behavioral Science Barbara C. Pence, Ph.D. SYSTEMS COMMUNITY **TECHNOLOGY** Glen Provost, J.D. Obstetrics & Gynecology Associate Vice President James P. Laible Mike Phillips, CIO HEALTH Vice President **Business Affairs** Ophthalmology & Visual Sciences for Research Vice President Vice President Patti Patterson Budget Orthopaedic Surgery Associate Dean for M.D., M.P.H. luman Resources Pathology Research and the William E. Vice President Technology Services Physical Plant Pediatrics Graduate School Information Services Gonzalez, M.D. & Medical Pharmacology Institutional Director for HealthNet Physiology

Sponsored Programs

LARC

Clinical Trials

Research Compliance

Radiology

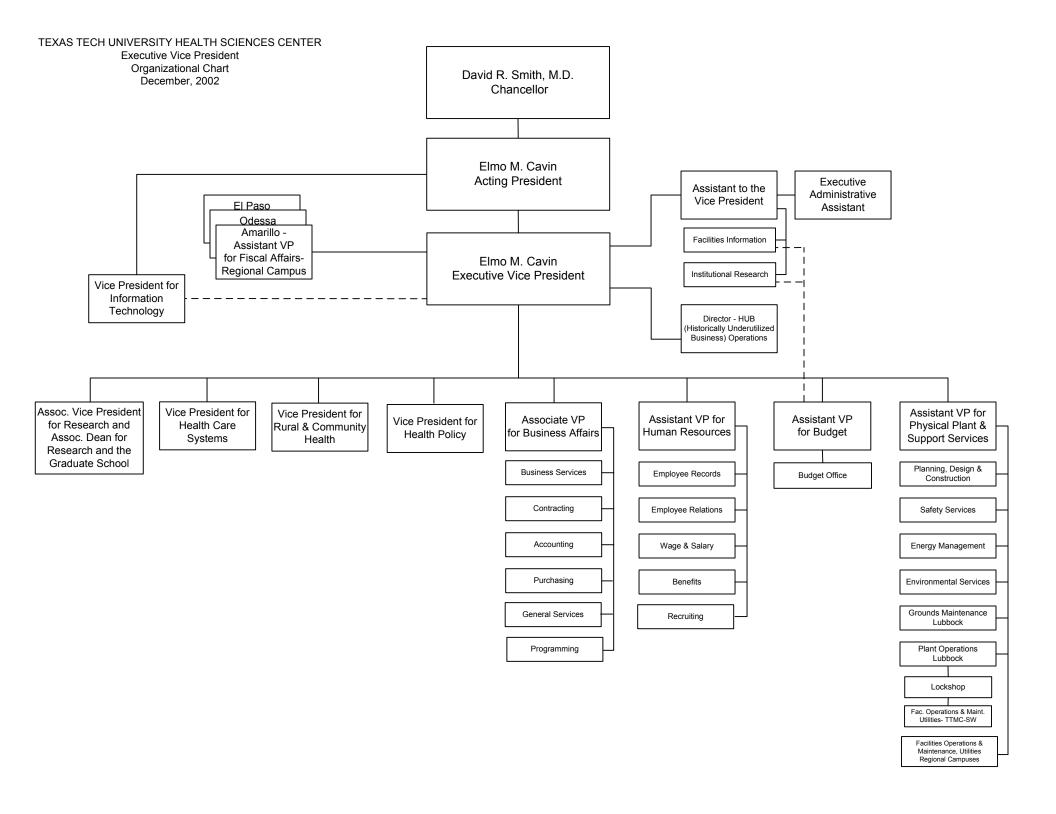
Surgery

Compliance

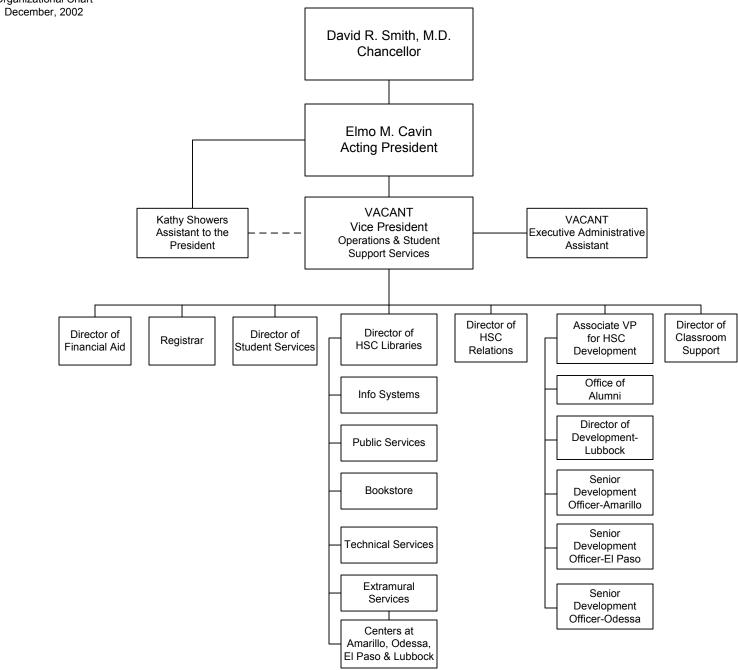
Officer & Medical

Director

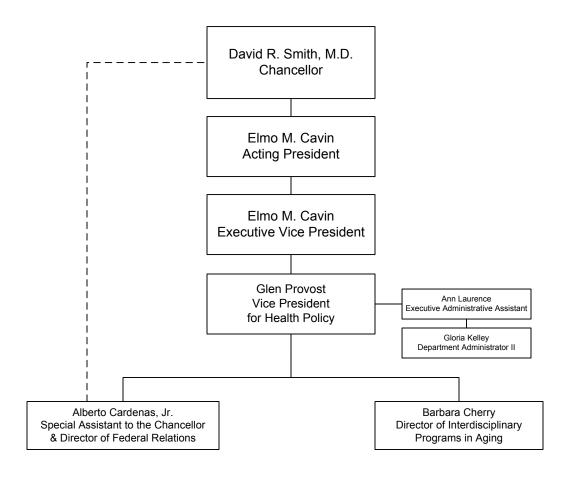
Telemedicine

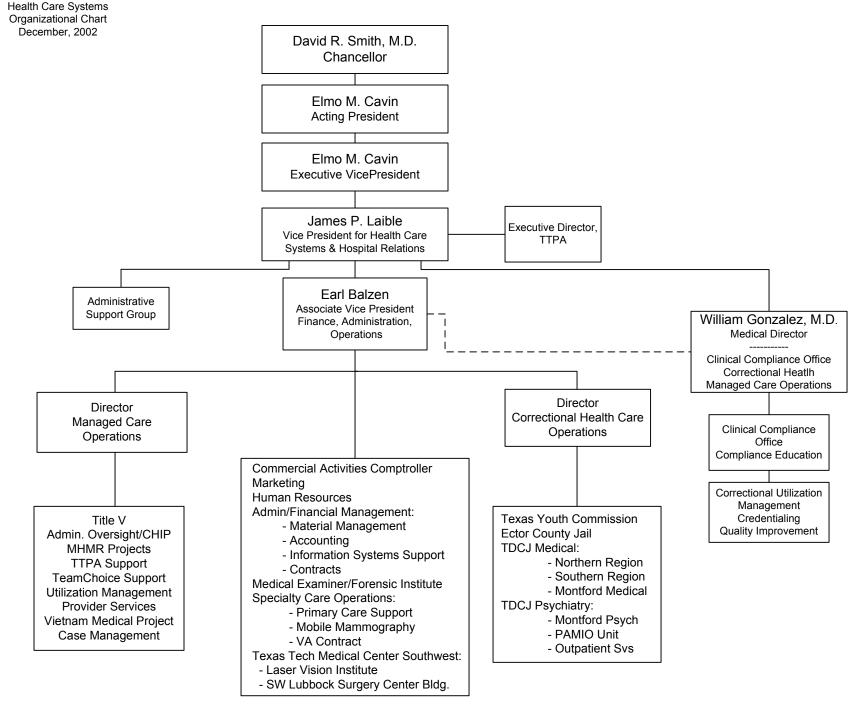


Operations and Student Support Services Organizational Chart



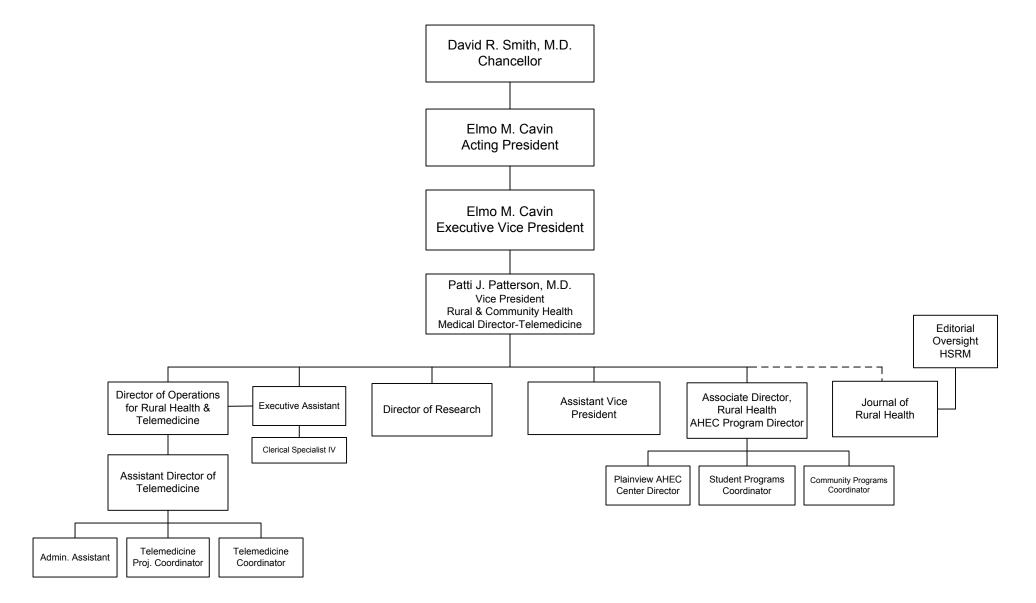
Health Policy Organizational Chart December, 2002



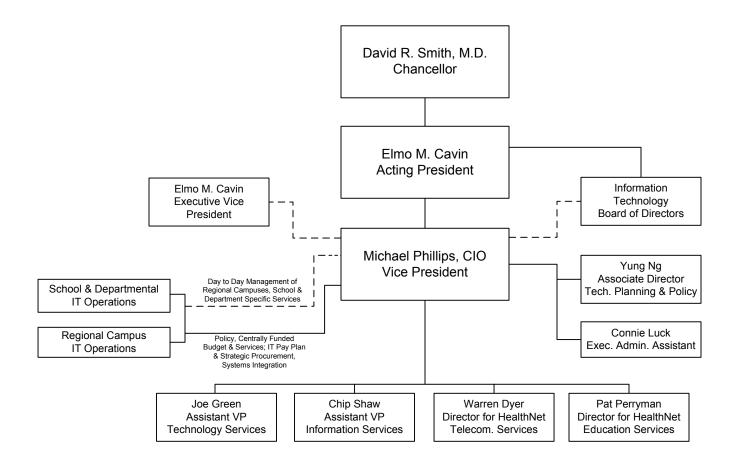


TEXAS TECH UNIVERSITY HEALTH SCIENCES CENTER Rural and Community Health

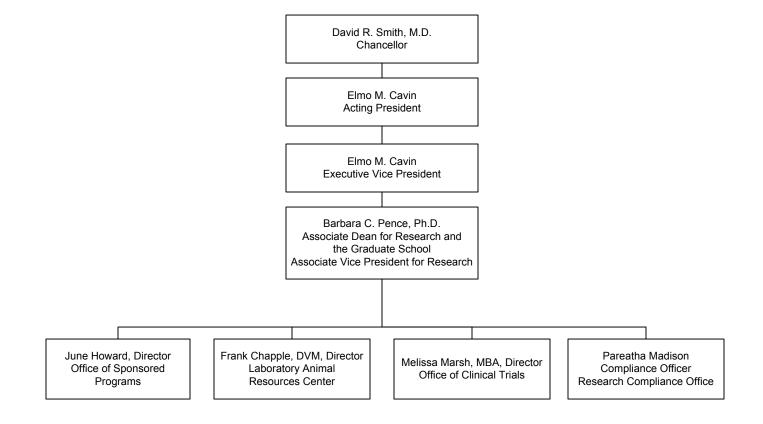
Organizational Chart December, 2002



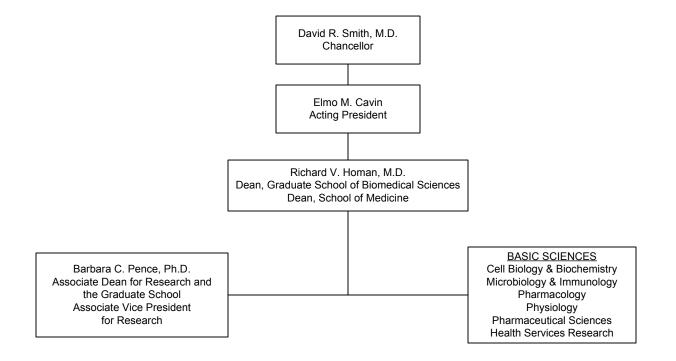
Information Technology Organizational Chart December, 2002



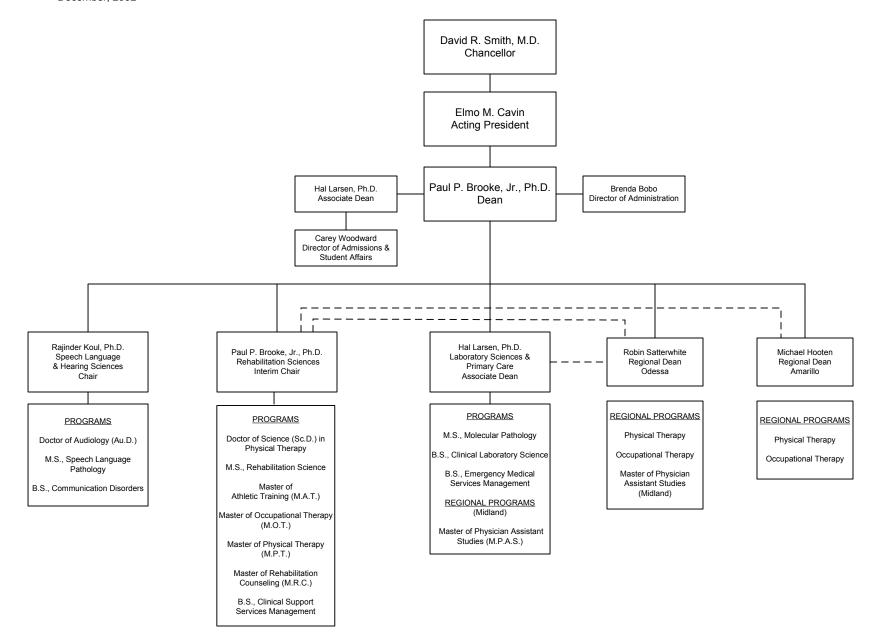
Research Organizational Chart December, 2002



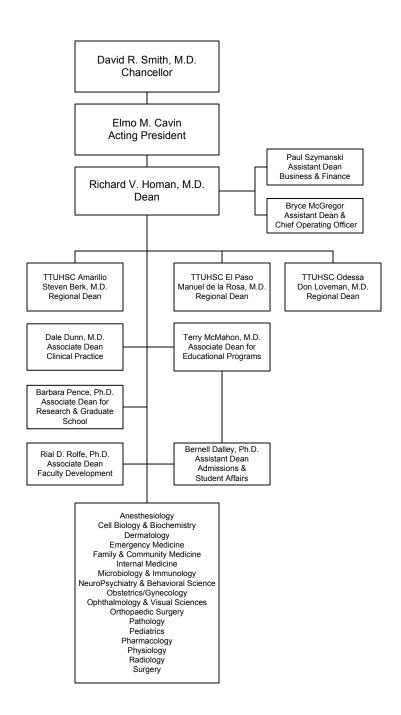
Graduate School of Biomedical Sciences Organizational Chart December, 2002



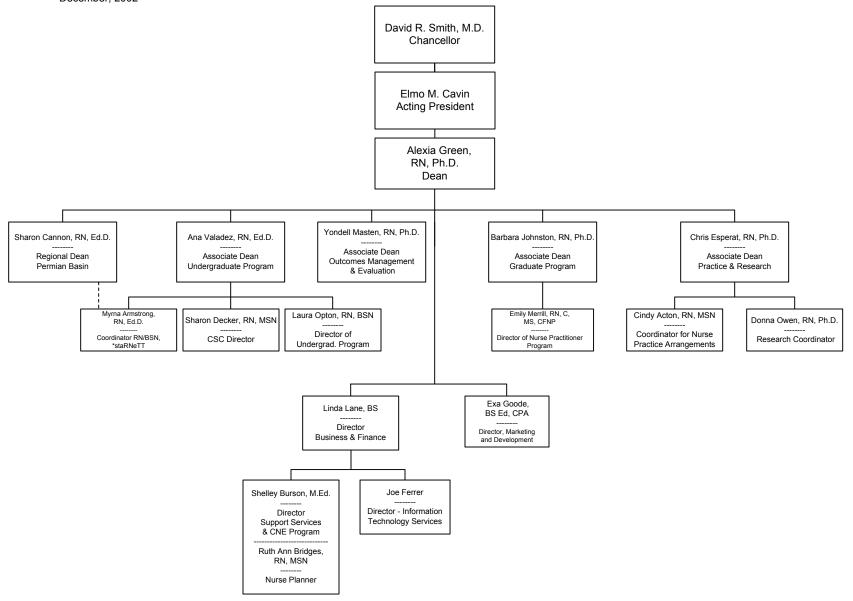
School of Allied Health Sciences Organizational Chart December, 2002

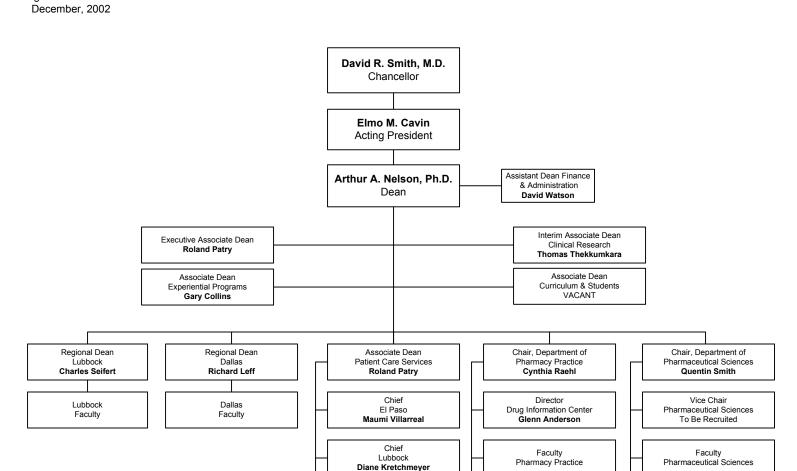


School of Medicine Organizational Chart December, 2002



School of Nursing Organizational Chart December, 2002





Chief

Managed Health Care

Butch Habeger

Vice Chair

Research

Ronda Akins

Vice Chair Residency

Krystal Haase

Vice Chair

Pharmacy Administration

To Be Recruited

Faculty

Pharmacy Administration

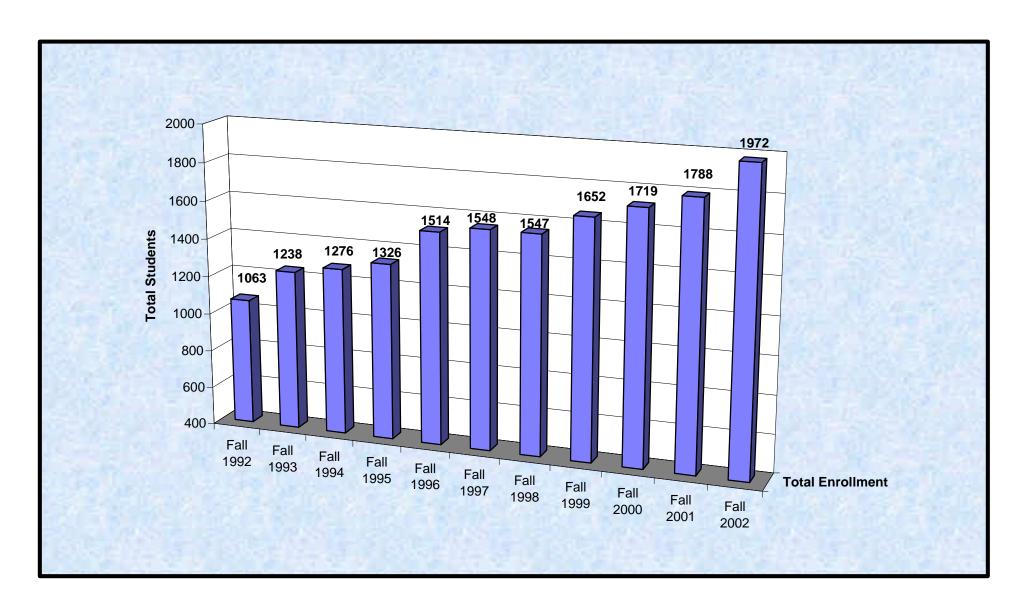
PROGRAMS

TEXAS TECH UNIVERSITY HEALTH SCIENCES CENTER ACADEMIC PROGRAMS BY CAMPUS

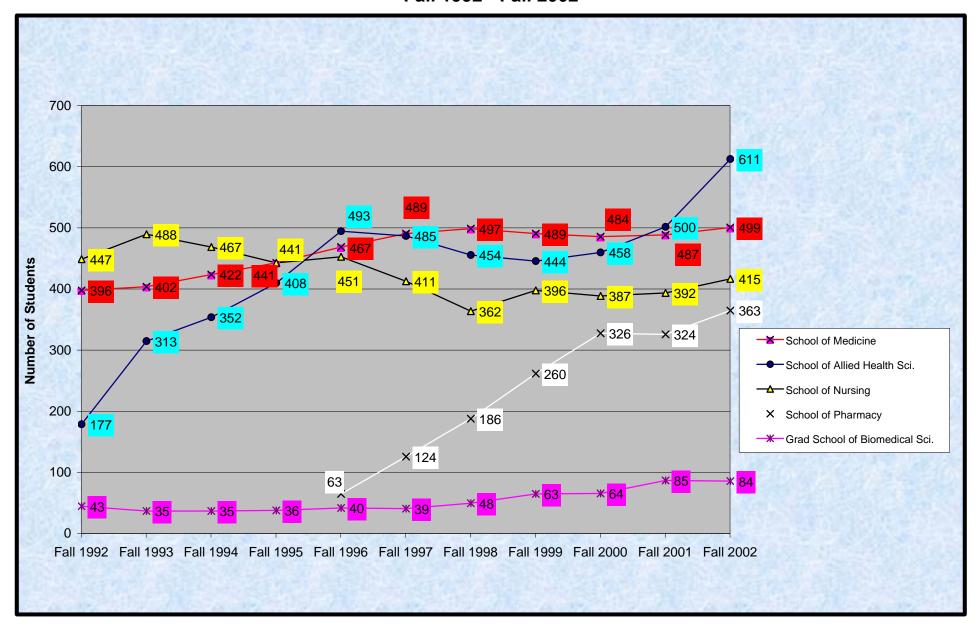
Location	School of Medicine	School of Allied Health Sciences	School of Nursing	Graduate School of Biomedical Sciences	School of Pharmacy
AMARILLO	School of Medicine	Clinical Support Services Management Occupational Therapy Physical Therapy	No Program	Pharmaceutical Sciences	School of Pharmacy Residents
EL PASO	School of Medicine	No Program	No Program	No Program	P3 and P4 Students Residents
LUBBOCK	School of Medicine	Occupational Therapy Physical Therapy Rehabilitation Counseling Athletic Training Communication Disorders Speech-Language-Pathology Audiology Clinical Lab Science Emergency Medical Services Management Molecular Pathology	BSN RN to BSN MSN MSN/MBA Advanced Nursing Practice Post Master's-Adv. Nursing Practice PhD-Collaborative w/TWU	Anatomy Medical Biochemistry Medical Microbiology Pharmacology Physiology Health Services Research Biotechnology	P3 and P4 Students Residents
MIDLAND	No Program	Physician Assistant	No Program	No Program	No Program
ODESSA	School of Medicine	Occupational Therapy Physical Therapy Rehabilitation Sciences	RN to BSN MSN MSN/MBA Advanced Nursing Practice Post Master's-Adv. Nursing Practice PhD-Coll. w/TWU	No Program	No Program
DALLAS	No Program	No Program	No Program	No Program	P3 and P4 Students Residents

STUDENTS

TTUHSC Enrollment Trends Fall 1992 - Fall 2002



TTUHSC Enrollment Trends by School Fall 1992 - Fall 2002

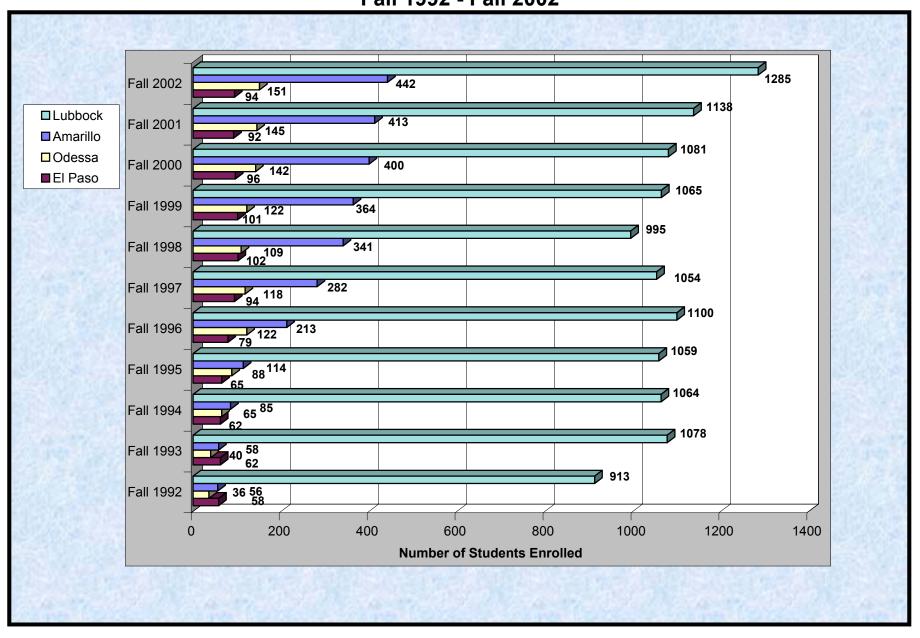


Sources:

TTUHSC Office of the Registrar

TTUHSC Office of Institutional Research

Fall Enrollment by TTUHSC Campus Fall 1992 - Fall 2002



TEXAS TECH UNIVERSITY HEALTH SCIENCES CENTER TOTAL ENROLLMENT - BY ETHNICITY AND GENDER

	19	92	19	93	19	94	19	95	19	96	19	97	19	98	19	99	20	00	20	01	20	02
	M	F	M	F	M	F	M	F	M	F	M	F	M	F	M	F	M	F	M	F	М	F
African American	4	23	5	29	5	24	5	27	7	28	6	21	7	19	6	21	5	25	8	29	12	40
American Indian	2	2	1	3	0	5	1	5	4	9	5	4	4	4	7	5	2	7	3	7	5	12
Asian	30	29	27	26	31	23	32	24	40	44	56	42	71	50	75	68	94	86	99	75	100	89
Hispanic	37	56	44	67	47	77	55	79	64	93	68	78	70	66	79	69	80	92	79	108	100	125
Non-Resident Alien	13	12	10	16	5	15	6	9	7	11	3	7	8	7	18	11	14	17	29	21	23	23
Other	1	0	1	0	0	0	0	0	0	0	0	0	0	2	2	0	3	2	11	8	19	16
White	336	518	351	658	372	672	397	686	464	743	492	766	489	750	470	821	450	842	450	861	490	918
Total Enrollment	423	640	439	799	460	816	496	830	586	928	630	918	649	898	657	995	648	1071	679	1109	749	1223

GRADUATE SCHOOL OF BIOMEDICAL SCIENCES

	19	92	19	93	19	94	199	95	19	96	19	97	19	98	19	99	20	00	20	01	20	02
	М	F	М	F	М	F	М	F	М	F	М	F	М	F	М	F	М	F	М	F	М	F
African American	0	0	0	1	0	0	0	0	0	0	0	0	0	1	0	0	0	1	0	0	1	0
American Indian	0	0	0	0	0	0	0	0	0	0	0	0	0	0	0	0	0	0	0	0	0	0
Asian	0	0	0	0	1	0	1	0	1	3	1	1	3	3	2	6	6	5	1	1	1	1
Hispanic	1	1	1	1	1	0	2	0	1	0	2	0	3	0	2	1	1	1	2	0	1	0
Non-Resident Alien	12	5	8	7	3	6	3	6	5	9	3	7	7	6	11	8	10	9	26	15	21	18
Other	0	0	0	0	0	0	0	0	0	0	0	0	0	2	1	0	0	1	1	1	1	2
White	13	11	10	7	16	8	18	6	14	7	17	8	16	7	19	13	13	17	24	14	24	14
Total Enrollment	26	17	19	16	21	14	24	12	21	19	23	16	29	19	35	28	30	34	54	31	49	35

SCHOOL OF ALLIED HEALTH SCIENCES

	19	92	19	93	19	94	19	95	19	96	19	97	19	98	19	99	20	00	20	01	200	02
	М	F	М	F	М	F	М	F	М	F	М	F	М	F	М	F	М	F	М	F	М	F
African American	0	2	0	5	0	2	0	3	1	4	1	5	2	5	3	9	1	11	3	9	6	13
American Indian	0	0	0	1	0	3	0	3	1	6	3	2	2	1	2	1	0	3	0	3	1	6
Asian	2	3	1	4	4	2	6	5	3	10	7	7	4	6	3	7	4	11	6	7	6	10
Hispanic	5	16	4	20	3	15	5	13	9	22	13	18	17	19	22	18	19	27	19	41	35	53
Non-Resident Alien	0	0	1	1	1	2	0	1	0	0	0	0	0	0	1	0	1	1	0	2	1	3
Other	1	0	1	0	0	0	0	0	0	0	0	0	0	0	0	0	0	0	2	0	5	2
White	52	96	59	216	77	243	96	276	125	312	131	298	125	273	106	272	107	273	111	297	126	344
Total Enrollment	60	117	66	247	85	267	107	301	139	354	155	330	150	304	137	307	132	326	141	359	180	431

SCHOOL OF MEDICINE

	19	92	19	93	19	94	19	95	19	96	19	97	19	98	19	99	20	00	20	01	200	02
	М	F	М	F	М	F	М	F	М	F	М	F	М	F	М	F	М	F	М	F	М	F
African American	1	1	1	1	1	0	2	0	2	1	2	1	2	1	1	1	0	3	0	5	0	7
American Indian	2	0	1	0	0	0	0	0	2	0	2	0	2	0	4	0	2	0	2	0	2	1
Asian	26	13	23	7	24	8	24	8	28	11	37	12	47	16	56	25	58	33	59	37	57	41
Hispanic	23	11	30	14	34	20	42	21	42	19	38	18	31	13	30	11	27	13	27	15	29	13
Non-Resident Alien	0	0	0	0	0	0	0	0	0	0	0	0	0	0	0	0	0	0	1	1	1	1
Other	0	0	0	0	0	0	0	0	0	0	0	0	0	0	0	0	2	0	5	4	7	6
White	225	94	234	91	240	95	255	89	276	86	275	104	261	124	234	127	213	133	208	123	214	120
Total Enrollment	277	119	289	113	299	123	323	118	350	117	354	135	343	154	325	164	302	182	302	185	310	189

SCHOOL OF NURSING

	199	92	19	93	19	94	19	95	19	96	19	97	19	98	19	99	20	00	20	01	20	02
	M	F	М	F	М	F	М	F	М	F	М	F	М	F	М	F	М	F	М	F	M	F
African American	3	20	4	22	4	22	3	24	2	23	1	15	1	11	0	10	1	8	3	12	2	15
American Indian	0	2	0	2	0	2	1	2	1	1	0	0	0	1	1	2	0	2	0	1	0	3
Asian	2	13	3	15	2	13	1	11	4	14	4	11	3	7	0	5	0	10	3	8	3	8
Hispanic	8	28	9	32	9	42	6	45	8	50	8	37	6	28	8	30	6	30	7	28	9	33
Non-Resident Alien	1	7	1	8	1	7	3	2	2	2	0	0	1	1	2	3	2	5	1	2	0	1
Other	0	0	0	0	0	0	0	0	0	0	0	0	0	0	0	0	0	0	0	0	0	1
White	46	317	48	344	39	326	28	315	33	311	31	304	37	266	34	301	28	295	29	298	41	299
Total Enrollment	60	387	65	423	55	412	42	399	50	401	44	367	48	314	45	351	37	350	43	349	55	360

SCHOOL OF PHARMACY

	19	96	19	97	19	98	19	99	20	00	20	01	20	02
	М	F	М	F	М	F	М	F	М	F	М	F	М	F
African American	2	0	2	0	2	1	2	1	3	2	2	3	3	5
American Indian	0	2	0	2	0	2	0	2	0	2	1	3	2	2
Asian	4	6	7	11	14	18	14	25	26	27	30	22	33	29
Hispanic	4	2	7	5	13	6	17	9	27	21	24	24	26	26
Non-Resident Alien	0	0	0	0	0	0	4	0	1	2	1	1	0	0
Other	0	0	0	0	0	0	1	0	1	1	3	3	6	5
White	16	27	38	52	50	80	77	108	89	124	78	129	85	141
Total Enrollment	26	37	54	70	79	107	115	145	147	179	139	185	155	208

TEXAS TECH UNIVERSITY HEALTH SCIENCES CENTER SCHOOL OF MEDICINE GRADUATES FOR THE LAST SEVEN YEARS ENTERING FAMILY PRACTICE, INTERNAL MEDICINE, PEDIATRIC AND OB/GYN RESIDENCIES As of September 1st

		R	ESIDENCIES	IN TEXAS			
DESCRIPTION	1996	1997	1998	1999	2000	2001	2002
Total Graduates	91	99	112	126	119	119	116
Primary Care (% of Total Graduates)	38 (41.8%)	41 (41.4%)	47 (41.9%)	41 (32.5%)	43 (36.1%)	33 (27.7%)	35 (30.2%)
Family Medicine	17	21	24	19	17	10	10
Internal Medicine *	9	10	13	9	15	13	11
Pediatrics	8	5	3	7	7	7	6
Med/Pediatrics	0	0	0	0	0	0	1
Ob/Gyn	4	5	7	6	4	3	7

		RESIDEN	NCIES IN ANI	OUT OF TEX	KAS		
DESCRIPTION	1996	1997	1998	1999	2000	2001	2002
Total Graduates	91	99	112	126	119	119	116
Primary Care (% of Total Graduates)	57 (62.6%)	61 (61.0%)	63 (56.3%)	71 (56.3%)	66 (55.5%)	59 (49.6%)	54 (46.6%)
Family Medicine	20	24	28	31	20	13	17
Internal Medicine *	15	16	16	16	22	24	18
Pediatrics	15	11	9	12	15	15	8
Med/Pediatrics	2	2	0	1	0	0	2
Ob/Gyn	5	8	10	11	9	7	9

^{*} The count of graduates entering Internal Medicine includes only categorical Internal Medicine residencies. Students entering preliminary Internal Medicine positions are excluded.

SCHOOL OF ALLIED HEALTH SCIENCES CLINICAL LABORATORY SCIENCE

YEAR	PASS RATE	NATIONAL MEAN
1989	100%	82%
1990	78%	78%
1991	100%	81%
1992	94%	86%
1993	88%	82%
1994	79%	80%
1995	83%	82%
1996	90%	80%
1997	90%	80%
1998	92%	78%
1999	84%	78%
2000	95%	77%
2001	89%	76%
2002	90%	84%

SCHOOL OF ALLIED HEALTH SCIENCES OCCUPATIONAL THERAPY

YEAR	PASS RATE
1989	89%
1990	100%
1991	100%
1992	100%
1993	100%
1994	100%
1995	100%
1996	98%
1997	95%
1998	96%
1999	95%
2000	93%
2001	77%
2002	100%

SCHOOL OF ALLIED HEALTH SCIENCES PHYSICAL THERAPY*

YEAR	PASS RATE
1990	100%
1991	100%
1992	100%
1993	100%
1994	100%
1995	100%
1996	N/A (Program changed from Bachelor's to Master's Program - no graduating class.)
1997	82%
1998	85%
1999	85%
2000	98%
2001	96%
2002	93%

^{*} Students sitting for the professional examination in Physical Therapy are not required to report their scores to the department. Therefore, most do not, and we only have data for those who choose on the score report to have their "home department" receive a copy. Since they take the test after they have graduated, we have no mechanism to enforce reporting.

TEXAS TECH UNIVERSITY HEALTH SCIENCES CENTER STATE BOARD PASS RATES FOR FIRST TIME CANDIDATES SCHOOL OF ALLIED HEALTH SCIENCES COMMUNICATION DISORDERS*

SPEECH-LANGUAGE PATHOLOGY

YEAR	PASS RATE
1989	100%
1990	100%
1991	100%
1992	90%
1993	90%
1994	80%
1995	100%
1996	100%
1997	100%
1998	100%
1999	100%
2000	100%
2001	100%
2002	92%

^{*}Students sitting for the professional examination in Speech Pathology and Audiology are not required to report their scores to the department. Therefore, most do not and we only have data for those who choose on the score report to have their "home department" receive a copy. Since they take the test after they have graduated, we have no mechanism to enforce reporting.

TEXAS TECH UNIVERSITY HEALTH SCIENCES CENTER STATE BOARD PASS RATES FOR FIRST TIME CANDIDATES SCHOOL OF ALLIED HEALTH SCIENCES COMMUNICATION DISORDERS*

AUDIOLOGY

YEAR	PASS RATE
1989	100%
1990	N/A
1991	100%
1992	100%
1993	75%
1994	100%
1995	N/A
1996	100%
1997	100%
1998	100%
1999	100%
2000	100%
2001	N/A (Program changed from Masters to Au.D. No graduating class and no one sat for exam.
2002	100%

^{*}Students sitting for the professional examination in Speech Pathology and Audiology are not required to report their scores to the department. Therefore, most do not and we only have data for those who choose on the score report to have their "home department" receive a copy. Since they take the test after they have graduated, we have no mechanism to enforce reporting.

SCHOOL OF ALLIED HEALTH SCIENCES PHYSICIAN ASSISTANT PROGRAM

YEAR	PASS RATE
2002	88%

SCHOOL OF NURSING

YEAR	PASS RATE
1990	93.0%
1991	90.0%
1992	92.3%
1993	88.0%
1994	79.3%
1995	93.2%
1996	89.2%
1997	85.7%
1998	86.5%
1999	77.8%
2000	89.3%
2001	95.5%
2002	96.0%

TEXAS TECH UNIVERSITY HEALTH SCIENCES CENTER PASS RATES FOR FIRST TIME STATE & NATIONAL LICENSING EXAMINATION

SCHOOL OF PHARMACY

YEAR	PASS RATE
2000	100%
2001	100%
2002	100%

TEXAS TECH UNIVERSITY HEALTH SCIENCES CENTER USMLE PASS RATES FOR FIRST TIME TEST TAKERS

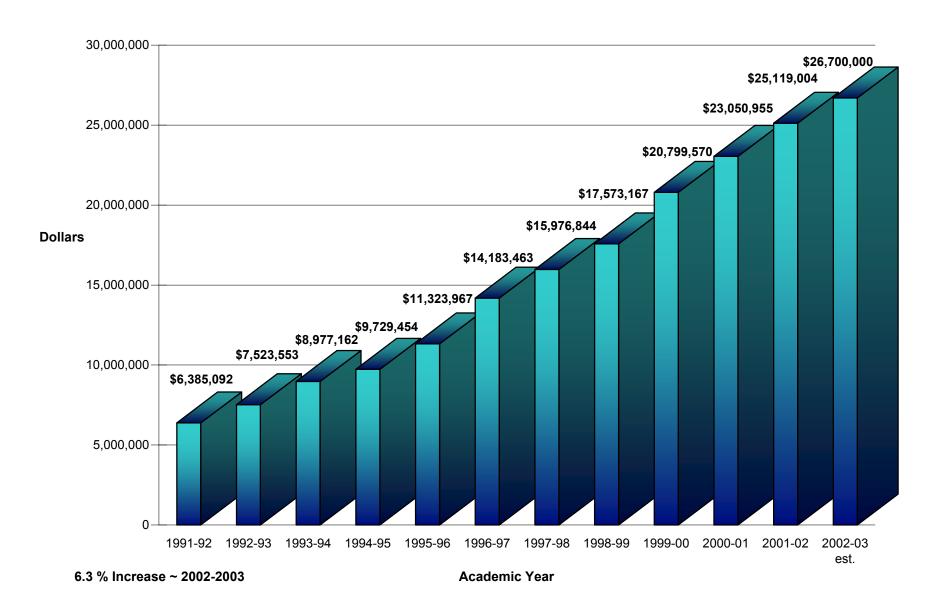
SCHOOL OF MEDICINE

United States Medical Licensing Examination (USMLE)

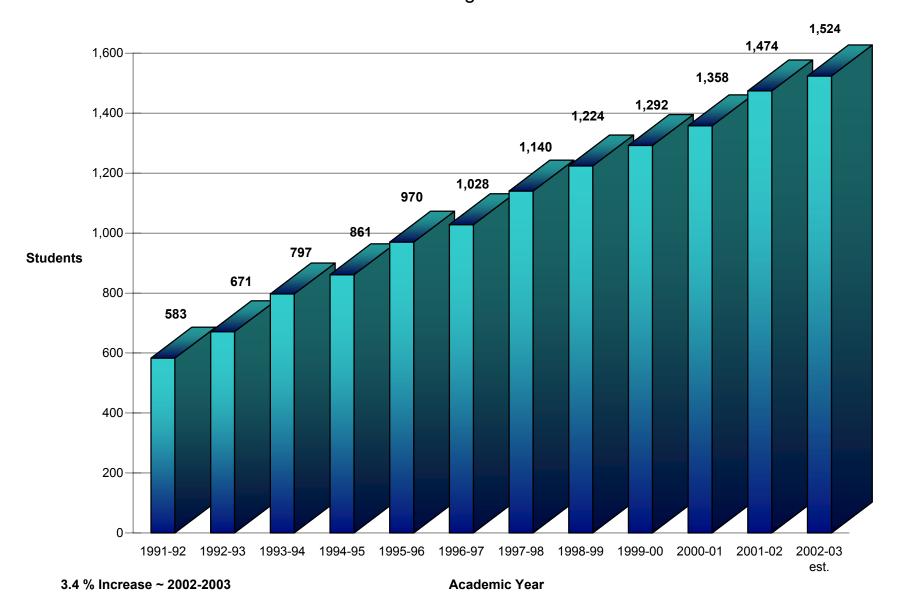
CLASS YEAR	STEP I	STEP II	BOTH STEPS I & II
	Sat/Passed (%)	Sat/Passed (%)	Sat/Passed (%)
Class of 1995	96/80 (83%)	94/88 (94%)	92/79 (86%)
Class of 1996	91/86 (95%)	92/86 (95%)	91/83 (91%)
Class of 1997	99/95 (96%)	99/93 (94%)	99/91 (92%)
Class of 1998	112/108 (96%)	109/107 (98%)	109/104 (95%)
Class of 1999	126/119 (94%)	126/121 (96%)	126/119 (94%)
Class of 2000	121/117 (96%)	119/111 (94%)	119/110 (92%)
Class of 2001	120/104 (87%)	119/116 (97%)	119/104 (87%)
Class of 2002	121/110 (91%)	116/111 (96%)	116/103 (89%)

This table describes the USMLE performance of each graduating class of TTUHSC medical students. Step 1 is taken after the completion of Year 2 and must be taken before the beginning of Year 3. Step 2 must be taken during Year 4 prior to graduation.

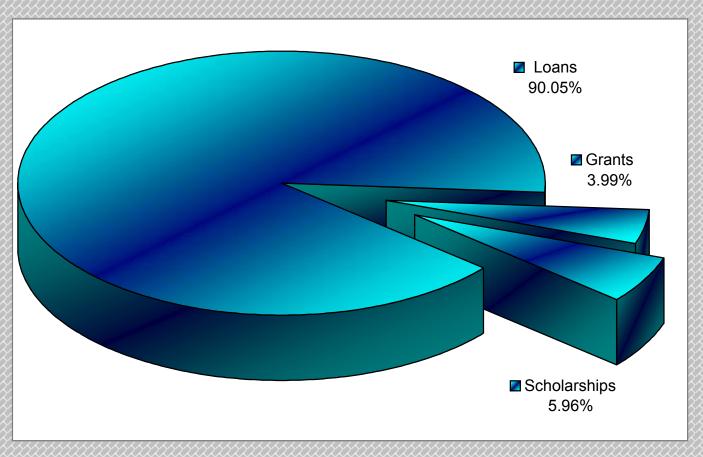
Financial Aid Dollars Awarded to Students 1991-92 through 2002-03 est.



Number of Students Awarded Financial Aid 1991-92 through 2002-03 est.

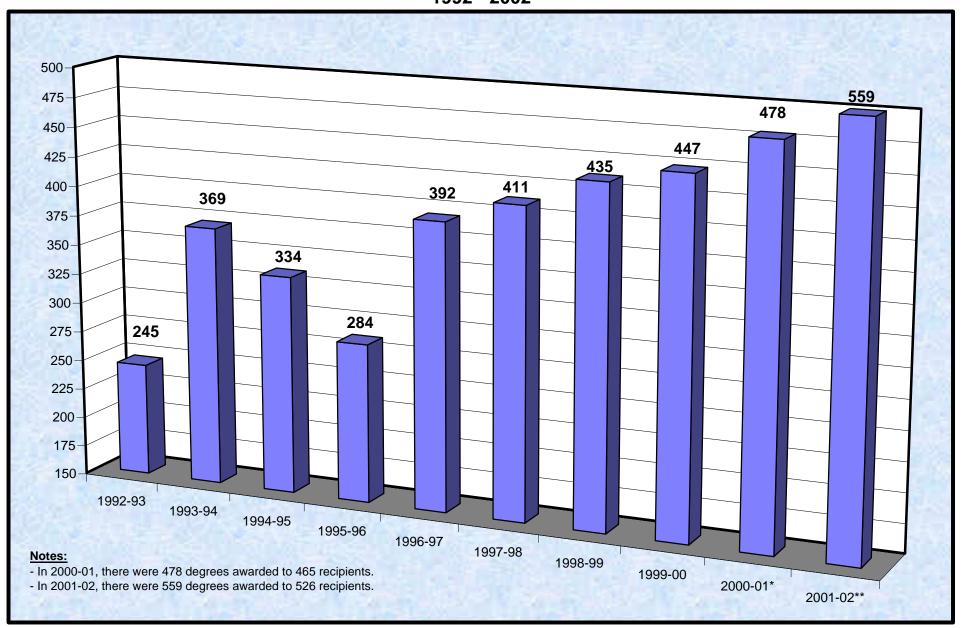


Financial Aid Awarded by Category 2001-02 Academic Year

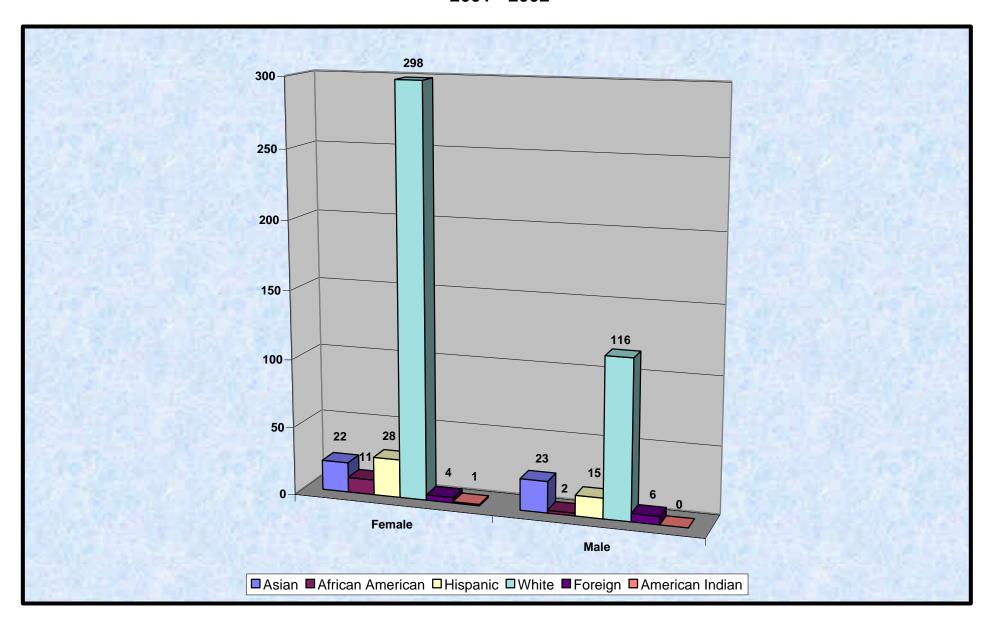


Loans - \$ 22,619,637 Grants - \$ 1,002,281 Scholarships - \$ 1,497,086

TTUHSC Degrees Awarded by Academic Year 1992 - 2002



TTUHSC Degree Recipients by Sex/Ethnicity 2001 - 2002



RESIDENTS

SELECTED ENROLLMENT STATISTICS FOR RESIDENCY PROGRAMS SCHOOL OF MEDICINE

As of September 1st

			1998					1999					2000					2001					2002		
Ethnicity	AM	EP	LB	OD	Total	AM	EP	LB	OD	Total	AM	EP	LB	OD	Total	AM	EP	LB	OD	Total	AM	EP	LB	OD	Total
White	51	68	117	16	252	48	67	117	16	248	44	67	121	20	252	44	66	128	19	257	38	57	141	16	252
Black	1	4	7	1	13	0	5	8	2	15	0	5	7	5	17	1	8	6	6	21	5	8	4	5	22
American Indian	0	0	0	0	0	0	0	0	1	1	0	0	0	0	0	0	0	0	0	0	0	0	0	0	0
Hispanic	4	54	16	7	81	4	58	19	8	89	4	65	23	9	101	3	60	24	7	94	4	60	28	6	98
Asian/Pac Islander	18	51	38	32	139	23	47	45	21	136	28	48	42	14	132	30	46	41	17	134	29	57	21	21	128
Other	0	0	0	1	1	0	0	0	0	0	0	0	1	0	1	0	0	1	0	1	0	0	0	0	0
TOTAL	74	177	178	57	486	75	177	189	48	489	76	185	194	48	503	78	180	200	49	507	76	182	194	48	500
Sex	AM	EP	LB	OD	Total	AM	EP	LB	OD	Total	AM	EP	LB	OD	Total	AM	EP	LB	OD	Total	AM	EP	LB	OD	Total
Male	43	115	113	47	318	47	111	120	33	311	46	112	126	35	319	48	116	129	32	325	48	109	139	32	328
Female	31	62	65	10	168	28	66	69	15	178	30	73	68	13	184	30	64	71	17	182	28	73	55	16	172
TOTAL	74	177	178	57	486	75	177	189	48	489	76	185	194	48	503	78	180	200	49	507	76	182	194	48	500

SELECTED ENROLLMENT STATISTICS FOR RESIDENCY PROGRAMS SCHOOL OF PHARMACY

As of September 1st

		1999							2000					2001						2002					
Ethnicity	AM	EP	LB	OD	DA	Total	AM	EP	LB	OD	DA	Total	AM	EP	LB	OD	DA	Total	AM	EP	LB	OD	DA	Total	
White	5	0	2	0	0	7	6	0	3	0	5	14	6	0	0	0	3	9	6	0	3	0	4	13	
Black	2	0	0	0	0	2	0	0	0	0	0	0	0	0	0	0	0	0	0	0	0	0	2	2	
American Indian	0	0	0	0	0	0	0	0	0	0	0	0	0	0	0	0	0	0	0	0	0	0	0	0	
Hispanic	0	0	0	0	0	0	0	0	0	0	0	0	0	0	0	0	1	1	0	0	0	0	1	1	
Asian/Pac Islander	2	0	0	0	0	2	1	0	1	0	0	2	1	0	0	0	1	2	0	1	0	0	6	7	
Other	0	0	0	0	0	0	2	0	0	0	0	2	0	0	0	0	0	0	0	0	0	0	0	0	
TOTAL	9	0	2	0	0	11	9	0	4	0	5	18	7	0	0	0	5	12	6	1	3	0	13	23	
Sex	AM	EP	LB	OD	DA	Total	AM	EP	LB	OD	DA	Total	AM	EP	LB	OD	DA	Total	AM	EP	LB	OD	DA	Total	
Male	2	0	1	0	0	3	2	0	1	0	2	5	1	0	0	0	0	1	3	1	1	0	2	7	
Female	7	0	1	0	0	8	7	0	3	0	3	13	6	0	0	0	5	11	3	0	2	0	11	16	
TOTAL	9	0	2	0	0	11	9	0	4	0	5	18	7	0	0	0	5	12	6	1	3	0	13	23	

TEXAS TECH UNIVERSITY HEALTH SCIENCES CENTER SCHOOL OF MEDICINE RESIDENT DISTRIBUTION SEPTEMBER 1, 2002

DESCRIPTION	AMARILLO	EL PASO	LUBBOCK	ODESSA	TOTAL
Anesthesiology	0	9	31	0	40
Pain Management	0	0	5	0	5
Dermatology	0	0	7	0	7
Dermatopathology	0	0	0	0	0
Emergency Medicine	0	24	0	0	24
Family Practice	18	23	31	17	89
Internal Medicine	30	32	25	23	110
Cardiology	0	0	6	0	6
Gastroenterology	0	0	3	0	3
Nephrology	0	0	3	0	3
Med/Peds	4	0	0	0	4
Obstetrics/Gynecology	12	14	10	8	44
Ophthalmology	0	0	9	0	9
Orthopaedic Surgery	0	16	11	0	27
Pathology	0	0	7	0	7
Pediatrics	12	32	16	0	60
Psychiatry	0	14	13	0	27
Surgery	0	12	17	0	29
Transitional	0	6	0	0	6
TOTALS	76	182	194	48	500

TEXAS TECH UNIVERSITY HEALTH SCIENCES CENTER SCHOOL OF PHARMACY RESIDENT DISTRIBUTION SEPTEMBER 1, 2002

DESCRIPTION	AMARILLO	EL PASO	LUBBOCK	ODESSA	DALLAS/FW	TOTAL
Community Pharmacy Practice	1	1	0	0	0	2
Drug Information	1	0	0	0	0	1
Pharmacotherapy	2	0	1	0	0	3
Primary Care	2	0	0	0	0	2
Pharmacy Practice	0	0	2	0	11	13
AdvancePCS	0	0	0	0	1	1
Critical Care	0	0	0	0	1	1
TOTALS	6	1	3	0	13	23

PERSONNEL

TEXAS TECH UNIVERSITY HEALTH SCIENCES CENTER

FULL-TIME EMPLOYEES

NON-INSTRUCTIONAL FULL-TIME EMPLOYEES:	Fall 1998	Percent	Fall 1999	Percent	Fall 2000	Percent	Fall 2001	Percent	Fall 2002	Percent
Total Employees	2,678	100%	2,777	100%	2,827	100%	2,881	100%	2,909	100%
Male	606	23%	642	23%	652	23%	662	23%	677	23%
Female	2,072	77%	2,135	77%	2,175	77%	2,219	77%	2,232	77%
White	1,638	61%	1,713	62%	1,737	61%	1,741	61%	1,730	59%
Black	114	4%	110	4%	101	4%	97	3%	103	4%
Hispanic	862	32%	886	32%	916	32%	960	33%	983	34%
Other	64	3%	68	2%	73	3%	83	3%	93	3%
INSTRUCTIONAL FULL-TIME EMPLOYEES:	Fall 1998	Percent	Fall 1999	Percent	Fall 2000	Percent	Fall 2001	Percent	Fall 2002	Percent
Total Employees	516	100%	562	100%	564	100%	592	100%	573	100%
Male	338	66%	375	67%	373	66%	389	66%	384	67%
Female	178	34%	187	33%	191	34%	203	34%	189	33%
White	394	76%	425	76%	428	76%	429	73%	415	72%
Black	11	2%	11	2%	14	2%	17	3%	17	3%
Hispanic	45	9%	53	9%	55	10%	67	11%	67	12%
Other	66	13%	73	13%	67	12%	79	13%	74	13%

Source: Texas Tech Techris Automated Information System, October 2, 2002. NOTE: Full-time faculty count excludes academic administrators with faculty titles. Twenty-one academic administrators are counted in (02) staff category in the President's Division. Seventeen El Paso Health Care Systems staff are counted in Lubbock due to the administrative structure.

BUDGETED FULL-TIME EQUIVALENT EMPLOYEES

CAMPUS	FY 1999	FY 2000	FY 2001	FY 2002	FY 2003
Lubbock	2,334	2,351	2,366	2,372	2,384
Amarillo	866	963	960	967	978
El Paso	893	936	940	958	966
Odessa	376	370	360	362	352
TOTAL	4,469	4,620	4,626	4,659	4,680

TEXAS TECH UNIVERSITY HEALTH SCIENCES CENTER ALL CENTERS FULL-TIME FACULTY FALL, 2002

	TOTAL	MALE	FEMALE	WHITE	BLACK	HISPANIC	ASIAN/PI	AI/AN
Full-Time Faculty	573	384	189	415	17	67	72	2
School of Allied Health Sciences	54	31	23	49	0	0	5	0
School of Medicine	413	315	98	278	10	63	61	1
School of Nursing	44	3	41	36	4	3	0	1
School of Pharmacy	62	35	27	52	3	1	6	0

Note: Full-time faculty count excludes 21 academic administrators. They are counted as a group (02) Academic Administration staff in the President's Division in the Affirmative Action Plan.

TEXAS TECH UNIVERSITY HEALTH SCIENCES CENTER FULL-TIME FACULTY COUNT BY CAMPUS AND SCHOOL FALL, 2002

AMARILLO:	TOTAL	MALE	FEMALE	WHITE	BLACK	HISPANIC	ASIAN/PI	AI/AN
School of Allied Health Sciences	4	0	4	4	0	0	0	0
School of Medicine	54	43	11	39	3	2	10	0
School of Nursing	N/A	N/A	N/A	N/A	N/A	N/A	N/A	N/A
School of Pharmacy *	52	30	22	43	3	1	5	0
EL PASO:	TOTAL	MALE	FEMALE	WHITE	BLACK	HISPANIC	ASIAN/PI	AI/AN
School of Allied Health Sciences	N/A	N/A	N/A	N/A	N/A	N/A	N/A	N/A
School of Medicine	127	94	33	61	2	46	17	1
School of Nursing	N/A	N/A	N/A	N/A	N/A	N/A	N/A	N/A
School of Pharmacy *	2	0	2	1	0	0	1	0
LUBBOCK:	TOTAL	MALE	FEMALE	WHITE	BLACK	HISPANIC	ASIAN/PI	AI/AN
School of Allied Health Sciences	46	28	18	41	0	0	5	0
School of Medicine	203	155	48	161	4	11	27	0
School of Nursing	40	2						
	40	3	37	35	2	3	0	0
School of Pharmacy *	8	5	37	35 8	0	0	0	0
School of Pharmacy * ODESSA/MIDLAND:	-							
	8	5	3	8	0	0	0	0
ODESSA/MIDLAND:	8 TOTAL	5 MALE	3	8 WHITE	0 BLACK	0 HISPANIC	0 ASIAN/PI	0 AI/AN
ODESSA/MIDLAND: School of Allied Health Sciences	8 TOTAL 4	5 MALE	3 FEMALE 1	8 WHITE 4	0 BLACK	0 HISPANIC 0	0 ASIAN/PI 0	0 AI/AN 0

^{*} Includes Dallas campus

TEXAS TECH UNIVERSITY HEALTH SCIENCES CENTER FULL-TIME NON-INSTRUCTIONAL STAFF BY CAMPUS FALL, 2002

	TOTAL	MALE	FEMALE	WHITE	BLACK	HISPANIC	ASIAN/PI	AI/AN
AMARILLO CAMPUS	669	138	531	545	27	76	16	5
EL PASO CAMPUS	534	84	450	47	6	471	2	8
LUBBOCK CAMPUS	1,517	431	1,086	1,049	64	347	46	11
ODESSA CAMPUS	189	24	165	89	6	89	2	3
TOTAL	2,909	677	2,232	1,730	103	983	66	27

NOTES:

- 1. The breakout above shows the distribution of Academic Administrators in their respective locations, although Academic Administrators are actually counted as a staff group (02) in the President's Division in the Affirmative Action Plan (AAP).
- 2. There are 21 academic administrators this Fall, 2002.
- 3. Eighteen El Paso Health Care Systems staff are counted in Lubbock totals due to the administrative structure.
- 4. Employees attached to the Texas Tech University System are counted in that section of the Affirmative Action Plan. They are not reflected in the above totals.

SOURCE: Texas Tech University, TECHRIS automated personnel system, October 2, 2002.

TEXAS TECH UNIVERSITY HEALTH SCIENCES CENTER FULL-TIME FACULTY AND STAFF HISTORY ALL CENTERS

Fall, 1997 to Fall, 2002

FACULTY	Fall 1997	Fall 1998	Fall 1999	Fall 2000	Fall 2001	Fall 2002
Amarillo	77	75	91	96	101	110
El Paso	118	115	124	111	123	129
Lubbock	300	287	308	320	324	297
Odessa	39	39	39	37	44	37
TOTAL	534	516	562	564	592	573

STAFF	Fall 1997	Fall 1998	Fall 1999	Fall 2000	Fall 2001	Fall 2002
Amarillo	564	608	630	654	660	669
El Paso	485	490	496	517	541	534
Lubbock	1,301	1,401	1,450	1,465	1,497	1,517
Odessa	166	179	201	191	183	189
TOTAL	2,516	2,678	2,777	2,827	2,881	2,909

FACULTY & STAFF	Fall 1997	Fall 1998	Fall 1999	Fall 2000	Fall 2001	Fall 2002
Amarillo	641	683	721	750	761	779
El Paso	603	605	620	628	664	663
Lubbock	1,601	1,688	1,758	1,785	1,821	1,814
Odessa	205	218	240	228	227	226
TOTAL	3,050	3,194	3,339	3,391	3,473	3,482

NOTE: Fall 2002 figures were taken from Texas Tech's TECHRIS system October 2, 2002.

LIBRARY

LIBRARIES OF THE HEALTH SCIENCES CENTER INVENTORY

		PRESTON S	MITH LIBRAR	Y OF THE HEAL	TH SCIENCES,	LUBBOCK						
	Fall	1999	Fall	2000	Fall	2001	Fall	2002				
Bound Volumes	150,089	\$8,578,751.43	154,357	\$9,441,120.51	160,046	\$10,531,208.42	164,153	\$11,298,891.44				
A-V Material	7,009	436,231.41	7,047	438,769.16	7,097	442,835.10	7,230	452,685.83				
TOTAL		\$9,014,982.84		\$9,879,889.67		\$10,974,043.52		\$11,751,577.27				
HARRINGTON LIBRARY OF THE HEALTH SCIENCES, AMARILLO												
	Fall	1999	Fall	2000	Fall 2	2001	Fall 2002					
Bound Volumes	43,072	\$2,001,758.98	44,279	\$2,191,803.39	45,362	\$2,497,238.35	48,002	\$3,167,377.93				
A-V Material	2,528	141,738.29	2,611	145,548.63	2,653	147,491.56	2,804	152,084.00				
TOTAL		\$2,143,497.27		\$2,337,352.02		\$2,644,729.91		\$3,319,461.93				
		DELIA MONTE	ES-GALLO LIBI	RARY OF THE H	EALTH SCIEN	CES, EL PASO						
	Fall	1999	Fall	Fall 2000		2001	Fall	2002				
Bound Volumes	41,248	\$2,030,843.06	42,246	\$2,174,582.22	42,612	\$2,325,233.65	43,855	\$2,509,452.24				
A-V Material	1,849	58,589.80	1,947	63,039.04	2,017	65,476.32	2,117	69,680.69				
TOTAL		\$2,089,432.86		\$2,237,621.26		\$2,390,709.97		\$2,579,132.93				
		Lì	IBRARY OF TH	E HEALTH SCII	ENCES, ODESS	4						
	Fall	1999	Fall	2000	Fall 2001		Fall	2002				
Bound Volumes	23,284	\$1,154,456.62	24,448	\$1,257,561.10	25,953	\$1,439,873.80	27,380	\$1,610,086.01				
A-V Material	2,087	92,939.30	2,102	93,270.06	2,139	94,638.58	2,144	96,514.62				
TOTAL		\$1,247,395.92		\$1,350,831.16		\$1,534,512.38		\$1,706,600.63				

The four libraries collectively subscribe to over 2,000 electronic journals and over 4,000 electronic books, which are available at all sites and offices of the TTUHSC programs, as well as at home for distance students and faculty via a proxy server.

FINANCIAL

Texas Tech University Health Sciences Center Current Funds Revenues Fiscal Years 1998/99 - 2001/02

	FY 1999	FY 2000	FY 2001	FY 2002
Tuition/Fees	\$ 8,319,533	\$ 9,110,940	\$ 9,790,393	\$ 10,929,935
State Appropriations	90,074,106	100,790,860	102,728,417	117,899,681
Gifts, Grants, Contracts				
Federal	4,466,858	5,247,371	7,541,793	10,348,696
State	69,668,388	78,576,019	86,593,429	94,184,467
Local	40,184,627	43,079,237	41,945,252	48,553,383
Private	23,883,636	34,022,199	45,196,391	41,282,424
Endowment Income	986,990	2,885,046	2,541,189	1,929,373
Sales/Services from Educational Activities	2,221,751	2,438,616	3,058,689	3,023,950
Sales/Services from Auxiliary Enterprises	161,743	99,642	61,980	67,548
Professional Fees	77,751,697	82,878,265	81,087,614	82,948,696
Other Revenues	12,542,652	14,831,126	14,169,847	9,721,477
TOTAL REVENUES	\$ 330,261,981	\$ 373,959,321	\$ 394,714,994	\$ 420,889,630

Texas Tech University Health Sciences Center Current Funds Expenditures By Function Fiscal Years 1998/99 - 2001/02

	FY 1999	FY 2000	FY 2001	FY 2002
Instruction	\$ 131,750,205	\$ 142,131,616	\$ 154,513,644	\$ 167,116,274
Research	7,726,845	9,340,063	12,568,162	17,868,277
Public Service	83,927,355	93,777,771	101,274,684	101,217,083
Academic Support	67,028,714	73,788,958	75,762,901	76,869,934
Student Services	3,751,072	3,896,450	4,133,174	4,742,053
Institutional Support	17,380,350	18,526,756	21,732,359	18,159,948
Operation and Maintenance of Plant	11,876,516	13,071,202	13,544,870	13,956,527
Scholarships and Fellowships	1,646,395	1,851,639	2,541,647	3,207,088
Auxiliary Enterprises	334,521	350,950	344,600	334,487
TOTAL EXPENDITURES	\$ 325,421,973	\$ 356,735,405	\$ 386,416,041	\$ 403,471,671

TEXAS TECH UNIVERSITY HEALTH SCIENCES CENTER OPERATING BUDGET HISTORY

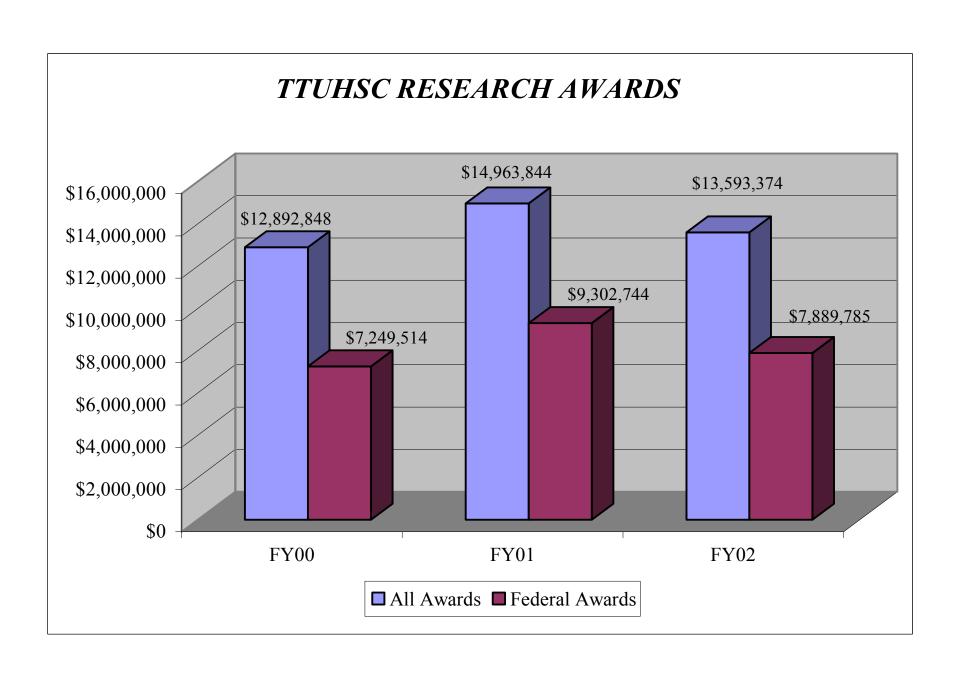
Fiscal Year	Education & General Funds	HEAF Funds	Designated Funds	Auxiliary Funds	Restricted Funds	Total Expense Budget	% General Revenue
2003	\$102,918,926	\$7,735,000	\$138,969,488	\$462,000	\$149,000,000	\$399,085,414	25.5%
2002	\$97,035,285	\$7,735,000	\$132,878,199	\$510,000	\$141,858,550	\$380,017,034	25.7%
2001	\$86,847,959	\$7,735,000	\$122,218,290	\$419,527	\$132,908,618	\$350,129,394	24.7%
2000	\$84,448,672	\$7,735,000	\$112,470,831	\$452,131	\$129,640,821	\$334,747,455	25.2%
1999	\$75,921,831	\$7,735,000	\$105,342,638	\$443,260	\$121,575,000	\$311,017,729	24.3%
1998	\$73,388,402	\$7,735,000	\$102,554,716	\$494,187	\$120,231,392	\$304,403,697	24.5%
1997	\$65,864,727	\$7,735,000	\$99,216,861	\$414,538	\$104,547,523	\$277,778,649	24.3%
1996	\$64,023,225	\$7,735,000	\$94,897,903	\$442,654	\$87,412,700	\$254,511,482	26.7%
1995	\$59,814,123	\$4,333,333	\$88,193,068	\$317,928	\$45,418,000	\$198,076,452	29.3%
1994	\$54,356,679	\$4,333,333	\$85,449,141	\$315,178	\$39,527,000	\$183,981,331	30.0%
1993	\$51,444,464	\$4,333,333	\$76,210,340	\$284,861	\$29,898,000	\$162,170,998	31.4%
1992	\$50,954,375	\$4,333,333	\$63,741,056	\$182,305	\$26,121,000	\$145,332,069	33.8%
1991	\$48,765,807	\$4,333,333	\$48,834,201	\$141,600	\$24,544,873	\$126,619,814	38.4%
1990	\$48,193,877	\$4,333,333	\$42,511,070	\$114,026	\$25,573,492	\$120,725,798	39.5%
1989	\$44,105,758	\$4,333,333	\$37,316,482	\$56,000	\$24,811,584	\$110,623,157	39.6%
1988	\$40,175,943	\$4,333,333	\$28,389,033	\$73,022	\$20,395,285	\$93,366,616	45.2%
1987	\$41,370,224	\$4,333,333	\$23,225,243	\$43,097	\$20,372,490	\$89,344,387	48.9%
1986	\$42,595,406	\$4,333,333	\$18,183,096	\$0	\$24,815,353	\$89,927,188	47.7%
1985	\$45,968,686	\$0	\$18,610,764	\$0	\$19,965,044	\$84,544,494	49.8%
1984	\$55,795,219	\$0	\$14,700,000	\$0	\$16,496,137	\$86,991,356	60.6%
1983	\$41,701,614	\$0	\$10,244,447	\$0	\$13,496,427	\$65,442,488	60.2%
1982	\$37,134,300	\$0	\$2,371,128	\$0	\$11,948,353	\$51,453,781	68.4%
1981	\$30,909,610	\$0	\$1,956,946	\$0	\$9,444,803	\$42,311,359	69.1%
1980	\$30,938,251	\$0	\$1,330,403	\$0	\$7,090,845	\$39,359,499	78.6%
1979	\$25,018,240	\$0	\$1,171,968	\$0	\$5,354,661	\$31,544,869	79.3%
1978	\$26,148,861	\$0	\$737,963	\$0	\$3,508,436	\$30,395,260	86.0%

TEXAS TECH UNIVERSITY HEALTH SCIENCES CENTER OPERATING BUDGET HISTORY BY CAMPUS

Fiscal Year	Lubbock	Amarillo	El Paso	Odessa	HEAF/TRB	Correctional Health	Total
2003	\$164,050,336	\$44,403,460	\$73,040,811	\$22,826,350	\$14,848,239	\$79,916,218	\$399,085,414
2002	\$154,903,978	\$41,604,826	\$71,208,406	\$22,680,716	\$10,225,502	\$79,393,606	\$380,017,034
2001	\$142,803,489	\$35,447,024	\$64,795,890	\$22,412,934	\$10,570,057	\$74,100,000	\$350,129,394
2000*	\$134,791,944	\$33,283,030	\$59,992,822	\$22,002,897	\$10,576,762	\$74,100,000	\$334,747,455
1999	\$132,606,706	\$40,003,669	\$56,773,488	\$19,687,736	\$9,031,236	\$52,914,894	\$311,017,729
1998	\$133,786,397	\$39,135,877	\$55,639,611	\$17,957,601	\$7,884,211	\$50,000,000	\$304,403,697
1997	\$114,692,377	\$33,740,170	\$52,931,791	\$17,210,069	\$7,868,914	\$51,335,328	\$277,778,649
1996	\$109,150,648	\$31,567,730	\$48,363,699	\$15,533,314	\$7,872,476	\$42,023,615	\$254,511,482
1995	\$102,694,831	\$21,818,269	\$44,258,745	\$11,230,974	\$4,333,333	\$13,740,300	\$198,076,452
1994	\$95,863,652	\$21,694,258	\$36,855,972	\$10,606,643	\$4,333,333	\$14,627,473	\$183,981,331
1993	\$86,454,965	\$18,113,255	\$35,931,984	\$8,613,796	\$4,333,333	\$8,723,665	\$162,170,998
1992	\$81,447,898	\$15,884,773	\$30,606,859	\$7,982,594	\$4,333,333	\$5,076,612	\$145,332,069

^{*} In FY 2000, Correctional Health represents 100% of the Correctional Health Care budget. In FY 1999, \$6,227,735 of the Correctional Health Care budget was included in Lubbock and \$9,600,000 was included in Amarillo.

RESEARCH



SPACE

Texas Tech University Health Sciences Center Facilities Inventory Report (Owned Buildings) Fall 2002

Campus / Site	Building Number	Building Name	Gross Area (sf)
Lubbock	1000	Texas Tech University Health Sciences Center	898,269
Lubbock	1001	Preston Smith Library / Conference Center	99,918
Lubbock	1002	Classroom Building*	Under Construction
Lubbock	1003	Clinical Tower & Research Center**	In Planning & Design
Lubbock	1201	Texas Tech Medical Center SW - Fast Track Center	3,702
Lubbock	1202	Texas Tech Medical Center SW - Medical Office Building	43,796
Lubbock	1203	Texas Tech Medical Center SW - International Pain Institute	7,152
Lubbock	1204	Texas Tech Medical Center SW - SCOA Building	16,335
Amarillo	2000	Medicine and Allied Health Building	168,439
Amarillo	2001	School of Pharmacy Building	105,256
Amarillo	2002	Women's Health and Research Building	72,684
Amarillo	2003	Texas Tech Clinic Building***	36,038
Amarillo	2004	Facilities / Operations Building	2,447
El Paso	3000	Regional Academic Health Center	67,992
El Paso	3001	Texas Tech Medical Center ****	130,541
El Paso	3002	TTUHSC-El Paso Warehouse	3,037
El Paso	3003	Archer Building One	14,260
El Paso	3004	Archer Building Two	3,079
El Paso	3005	Research Facility I	In Planning & Design
Odessa	4000	Regional Academic Health Center	66,172
Odessa	4001	Texas Tech Health Center	82,532
Odessa	4051	Old Church Building - Storage	2,449
Midland	5001	Aaron Medical Science Building (on Midland College campus)	14,750

* Expected completion: August 2003** Expected completion: Summer 2005

^{***} Building is temporarily out of service - scheduled to be converted to student activities/library building in future

^{**** 3}rd Floor Addition under construction

LEASE OF SPACE REPORT AS OF NOVEMBER 1, 2002

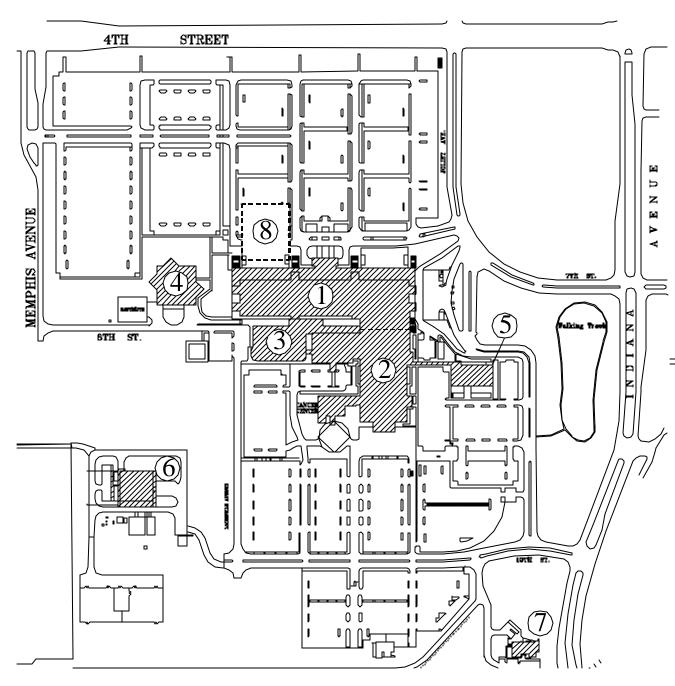
LOCATION	DEPARTMENT	FUNCTION	SQUARE FOOTAGE
Amarillo	Managed Health Care	Office	4,182
Amarillo	General Counsel	Storage	100
Amarillo	Central Stores	Storage	800
Amarillo	Office of the Regional Dean	Storage	300
Amarillo	University Physicians	Storage	240
Amarillo	Pediatrics	Storage	120
Amarillo	Family Medicine	Storage	300
Amarillo	Maintenance & Operations	Storage	120
Amarillo	Pediatrics	Storage	120
Amarillo	Maintenance & Operations	Storage	120
Amarillo	Internal Medicine	Storage	240
Amarillo	Internal Medicine	Storage	120
Amarillo	Family Medicine	Storage	300
Amarillo	Clinic Administration	Storage	300
Amarillo	School of Pharmacy	Storage	800
Amarillo	Surgery	Storage	150
Amarillo	Research	Storage	240
Amarillo	MPIP	Storage	340
Amarillo	School of Pharmacy	Classroom	4,680
Amarillo	Psychiatry	Storage	75
	Amarillo	Sub-Total	13,647
El Paso	Family Medicine	Office & Clinic	3,300
El Paso	Internal Medicine	Office	5,276
El Paso	Obstetrics & Gynocology	Clinic	5,135
El Paso	Obstetrics & Gynocology	Clinic	4,440
El Paso	Pediatrics	Clinic	2,108
El Paso	Facilities and Operations	Storage	1,980
El Paso	Family Medicine	Storage	150
El Paso	Emergency Medical Services	Office	5,340
El Paso	Managed Health Care	Office	1,959
El Paso	Radiology	Office	2,854
El Paso	Family Medicine	Clinic	18,013
El Paso	NeuroPsychiatry	Clinic	11,446
El Paso	Pediatrics	Storage	200
	El Paso	Sub-Total	62,201

LEASE OF SPACE REPORT AS OF NOVEMBER 1, 2002

LOCATION	DEPARTMENT	FUNCTION	SQUARE FOOTAGE
Lubbock	Clinic Administration	Storage	80
Lubbock	Anesthesiology	Storage	80
Lubbock	MPIP	Storage	2,880
Lubbock	MPIP	Storage	300
Lubbock	Administration	Storage	300
Lubbock	School of Pharmacy	Storage	50
Lubbock	NeuroPsychiatry	Storage	25
Lubbock	Managed Health Care	Storage	80
Lubbock	Telemedicine	Storage	100
Lubbock	Nursing	Clinic	7,200
Lubbock	Maintenance & Operations SW	Storage	3,600
Lubbock	Radiology	Storage	250
Lubbock	NeuroPsychiatry	Storage	500
Lubbock	Internal Medicine	Storage	250
Lubbock	Family Medicine	Storage	250
Lubbock	Orthopaedic Surgery	Storage	250
Lubbock	Medical Records	Storage	250
Lubbock	Managed Health Care	Office	5,629
Lubbock	Opthalmology	Storage	240
Lubbock	Opthalmology	Clinic	6,097
Lubbock	Family Medicine	Clinic	2,890
Lubbock	Pediatrics	Clinic	2,388
Lubbock	Urology	Clinic	4,446
Lubbock	Internal Medicine	Clinic	1,688
Lubbock	Pediatric/Cardiology	Clinic	1,637
Lubbock	Otolaryn	Clinic	2,131
Lubbock	Internal Medicine	Clinic	2,387
Lubbock	Orthopaedics	Clinic	6,432
Lubbock	Healthnet	Storage	5,000
Lubbock	Various	Clinic	83,110
	Lubbock	Sub-Total	140,520

LEASE OF SPACE REPORT AS OF NOVEMBER 1, 2002

LOCATION	DEPARTMENT	FUNCTION	SQUARE FOOTAGE
Odessa	Pediatrics	Storage	240
Odessa	Administration	Storage	140
Odessa	MPIP	Storage	140
Odessa	Administration	Storage	200
Odessa	Internal Medicine	Storage	240
Odessa	Pediatrics	Storage	240
Odessa	Internal Medicine	Clinic	6,012
Odessa	WIC	Clinic	1,614
Odessa	WIC	Clinic	4,050
Odessa	WIC	Clinic	2,400
Odessa	WIC	Clinic	1,100
Odessa	WIC	Clinic	2,327
Odessa	Heart Institute	Clinic	10,717
Odessa	Family Medicine	Storage	400
Odessa	Obstetrics & Gynocology	Clinic	1,370
Odessa	WIC	Clinic	4,882
	Odessa	Sub-Total	36,072
		Total	252,440



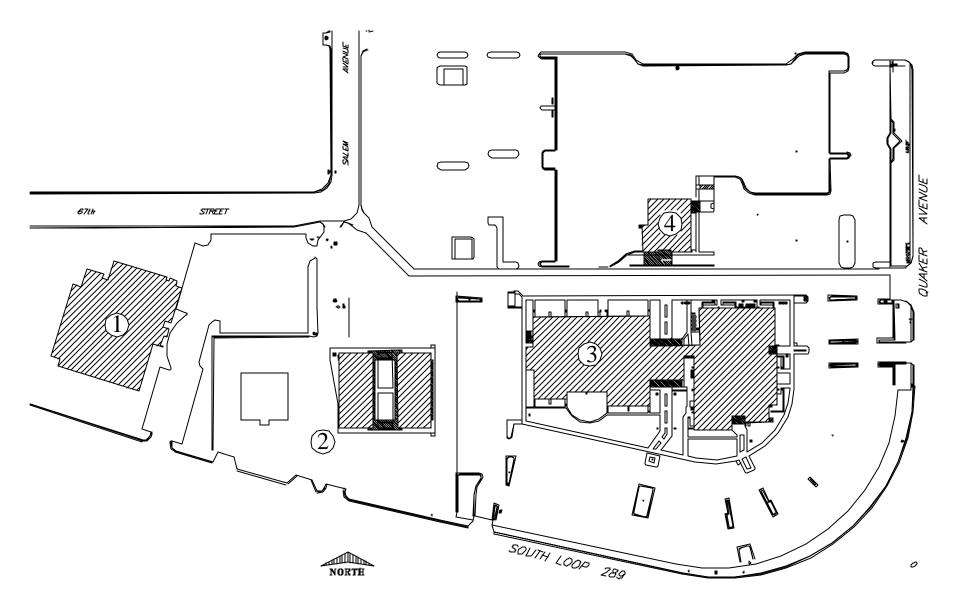


Texas Tech Health Sciences Center at

Lubbock

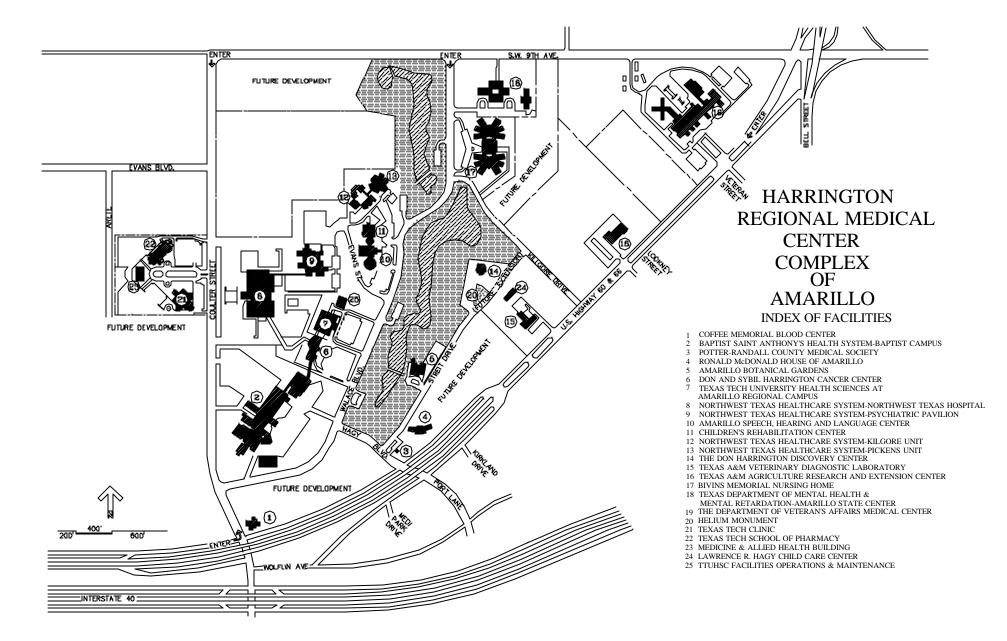
Scale: 1:400

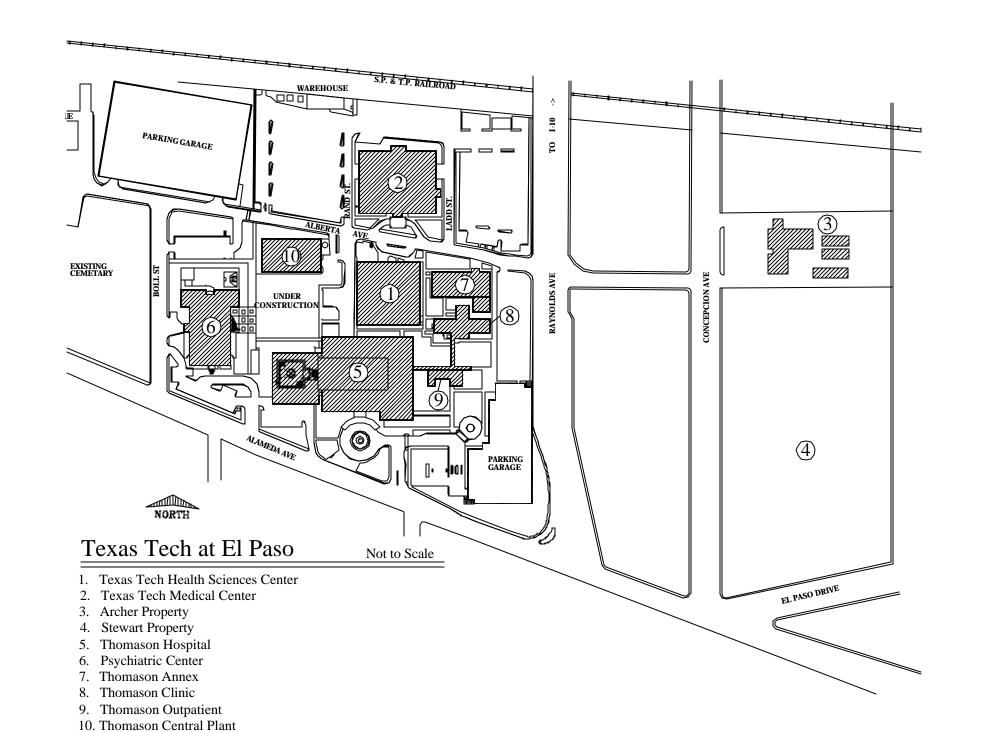
- 1. Health Sciences Center
- 2. University Medical Center
- 3. UMC Emergency Room
- 4. Preston Smith Library
- 5. Medical Office Plaza
- 6. Central Heating and Air Conditioning Plant #2
- 7. Ronald McDonald House
- 8. Future Academic Classroom Building

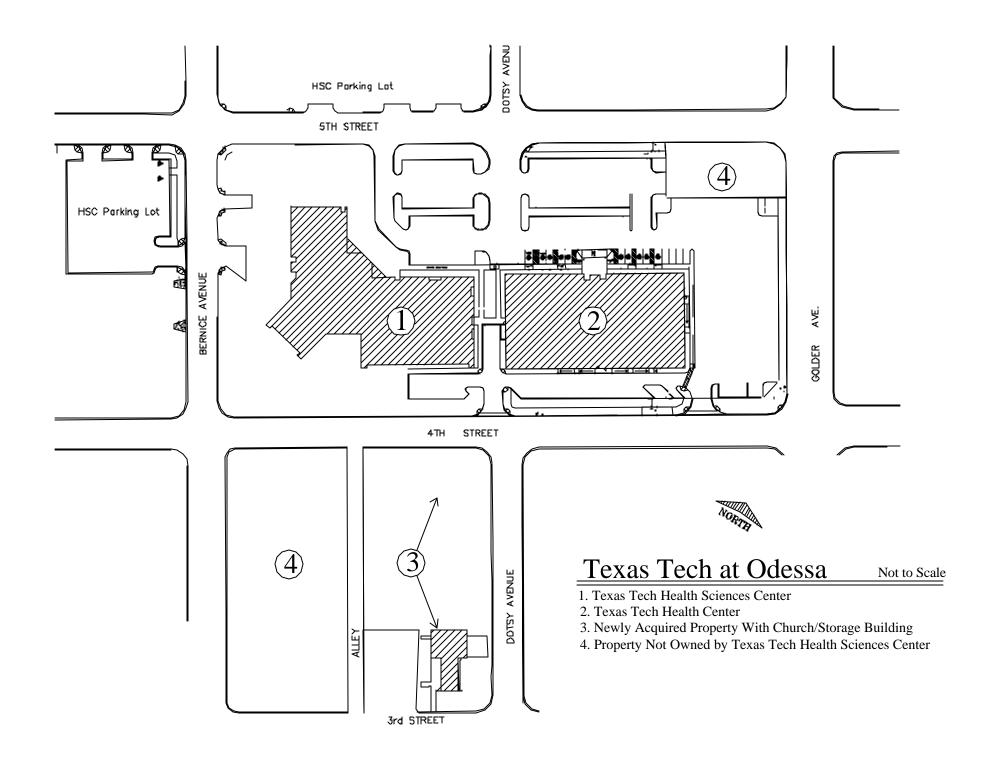


Texas Tech Medical Center Southwest Lubbock Not to Scale

- 1. Southwest Lubbock Building
- 2. Averitt Building Pain Management
- 3. Medical Office Building
- 4. Fast Track Clinic







ALUMNI

TEXAS TECH UNIVERSITY HEALTH SCIENCES CENTER ALUMNI BY COUNTY

Counties	SOM	GSBS	NOS	SOAH	dos
Anderson	3		2	2	
Andrews			5	3	
Angelina	1			3	
Aransas					
Archer					
Armstrong			1	2	
Atascosa				1	
Austin	1		2		
Bailey				1	
Bandera			2	1	
Bastrop	1		3	2	
Baylor			1	1	
Bee	1				
Bell	36	1	5	7	
Bexar	67	1	22	34	7
Blanco					
Borden					
Bosque	1			1	
Bowie	6		5	4	
Brazoria	9	1	3	2	
Brazos	16	1	4	8	
Brewster			3	1	
Briscoe			1	1	
Brooks					
Brown	4		1	3	
Burleson					
Burnet	4		1	1	
Caldwell					
Calhoun				1	
Callahan			1	1	

Counties	SOM	GSBS	NOS 2	HOS 2	SOP
Cameron	9		1		
Camp			1	3	
Carson Cass	1			3	
	1		4		
Castro			1	5	
Chambers				_	
Cherokee	1			1	
Childress	3		3 1	1	
Clay			-	3	
Cochran			1	2	
Coke			1		
Coleman	2		1	1	
Collin	34	2	27	38	2
Collingsworth				1	
Colorado			1	2	1
Comal	2		3	6	
Comanche	4			1	
Concho					
Cooke				2	1
Coryell	1			2	
Cottle			1		
Crane	1		3		
Crockett					
Crosby			4	2	
Culberson			_	_	
Dallam			2	5	
Dallas	145	4	62	73	19
Dawson	1		7	2	
Deaf Smith	1		3	2	1
Delta					

Counties	WOS 29	CSBS ²	NOS 26 2	17	4 SOP
Denton	29	2	26	17	4
DeWitt	1		2		
Dickens					
Dimmit					
Donley					
Duval					
Eastland	1			4	
Ector	10		75	43	1
Edwards					
Ellis	5		2	3	4
El Paso	82		9	25	1
Erath	2 2 1			1	
Falls	2		1	1	
Fannin				1	
Fayette	1			1	
Fisher				2	
Floyd	3		2	5	
Foard					2
Fort Bend	7	2	5	3	2
Franklin	2		1	1	
Freestone					
Frio			1		
Gaines	20		1	7	
Galveston	20	1	6	5	
Garza			1	1	
Gillespie	2		1	1	1
Glasscock				1	
Goliad					
Gonzales			1		
Gray	2			3	

TEXAS TECH UNIVERSITY HEALTH SCIENCES CENTER ALUMNI BY COUNTY

Counties	WOS 11	GSBS	SON	SOAH	SOP
Grayson	11		_	6 4	1
Gregg	8		6	4	1
Grimes					
Guadalupe	3 7	4		_	
Hale	/	1	6	8	
Hall					
Hamilton				4	
Hansford				1	
Hardeman	1		1	1	
Hardin	400			2	
Harris	136	6	27	55	4
Harrison	2			1	
Hartley					
Haskell				2	
Hays	1		3	1	
Hemphill				2 3 5	1
Henderson	5			3	
Hidalgo	6		6		1
Hill	3			1	
Hockley	4		10	13	
Hood	3		1	2	
Hopkins	1				
Houston				1	
Howard	5		26	6	
Hudspeth				1	
Hunt	2		1	3	
Hutchinson	1	1	3	3	2
Irion					
Jack					
Jackson					

Counties	SOM	GSBS	NOS	SOAH	SOP
Jasper				2	
Jeff Davis				1	
Jefferson	10			4	1
Jim Hogg					
Jim Wells				1	
Johnson	4	1	4	8	
Jones				2	
Karnes					
Kaufman	2		2	1	
Kendall	4		1	1	
Kenedy					
Kent					1
Kerr	2		13	4	
Kimble			1		
King					
Kinney				1	
Kleberg			1		
Knox			1		1
Lamar	3			8	1
Lamb	1		2	6	
Lampasas	1			3	
La Salle					
Lavaca	1		2		
Lee			1		
Leon					
Liberty					
Limestone	1	1			
Lipscomb				1	
Live Oak					
Llano			2	2	

Counties	SOM	GSBS	SON	SOAH	SOP
Loving					
Lubbock	194	18	372	323	19
Lynn	2		4	1	
McCulloch	3		1	1	
McLennan	18		4	4	
McMullen					
Madison					
Marion					
Martin			1		
Mason			1		
Matagorda	1				
Maverick				1	
Medina	1				
Menard					
Midland	10		58	53	
Milam					
Mills	1		2		
Mitchell					1
Montague	4		1	1	1
Montgomery	11		4	2	
Moore	1		1	1	2
Morris	3				
Motley					
Nacogdoches	3			1	
Navarro	1		1	1	1
Newton					
Nolan			4		1
Nueces	23	1	3	9	
Ochiltree	2		1	3	
Oldham			1		

TEXAS TECH UNIVERSITY HEALTH SCIENCES CENTER ALUMNI BY COUNTY

Counties	SOM	GSBS	SON	SOAH	SOP
Orange	2			1	
Palo Pinto	1			2	
Panola	1				
Parker	2		1	3	
Parmer			2	3	
Pecos			3	1	
Polk				1	
Potter	74	1	4	71	24
Presidio					
Rains					
Randall	5		2	10	4
Reagan					
Real					
Red River			1		
Reeves			1		1
Refugio					
Roberts				1	
Robertson	1				
Rockwall	3		4	2	
Runnels	1		2	2	
Rusk	3			1	
Sabine				1	
San Augustine					
San Jacinto					
San Patricio	3			2	
San Saba					
Schleicher			1		
Scurry			7	2	
Shackelford	1			1	
Shelby	1				

Counties	SOM	SBS	SON	SOAH	SOP
Sherman					
Smith	18	1	13	14	1
Somervell					
Starr	1				
Stephens	1		2	1	
Sterling				3	
Stonewall				2	
Sutton					
Swisher	1			1	1
Tarrant	72	3	36	64	18
Taylor	20		16	19	1
Terrell					
Terry			2	5	
Throckmorton				1	
Titus					
Tom Green	19	2	6	15	1
Travis	61	2	15	28	1
Trinity					
Tyler					
Upshur				1	
Upton			1		
Uvalde	1			1	
Val Verde			1	2	
Van Zandt			1	2	
Victoria	4		2	2	
Walker					
Waller					
Ward			2		
Washington				2	
Webb	1		3	4	3

Counties	SOM	GSBS	NOS	SOAH	SOP
Wharton					
Wheeler					
Wichita	15		3	14	3
Wilbarger	1		1	3	
Willacy					
Williamson	17		14	15	
Wilson	1		1		
Winkler			1	3	1
Wise	2			5	
Wood	2		2	2	
Yoakum	1		1	3	
Young	4		2		
Zapata					
Zavala					

MEDICAL PRACTICE INCOME PLAN

TEXAS TECH UNIVERSITY HEALTH SCIENCES CENTER SCHOOL OF MEDICINE

FACULTY PHYSICIAN PROVIDER PLANS	1992	1993	1994	1995	1996	1997	1998	1999	2000	2001	2002	Total
1. PROVIDER PLAN INCOME: 1992-2002												
A. GROSS AMOUNT												
1. Gross Charges Lubbock Amarillo El Paso Odessa Total	\$49,615,147 14,707,148 44,407,494 5,869,109 114,598,898	\$58,884,405 15,075,499 50,063,096 5,273,951 129,296,951	\$65,158,463 15,730,285 57,817,273 6,807,099 145,513,120	\$66,974,073 17,655,615 66,351,314 7,556,563 158,537,565	\$69,970,879 19,677,426 64,156,916 7,908,524 161,713,745	\$68,147,380 19,565,451 58,272,252 8,367,247 154,352,330	\$71,353,642 18,928,988 59,452,051 9,181,321 158,916,002	\$75,092,413 18,975,774 62,502,138 9,391,212 165,961,537	\$81,746,294 22,268,767 74,178,421 10,176,776 188,370,258	\$90,490,008 26,539,271 71,471,912 10,857,356 199,358,547	\$96,890,873 30,617,461 79,348,883 12,119,640 218,976,857	794,323,577 219,741,685 688,021,750 93,508,798 1,795,595,810
2. Net Collections Lubbock Amarillo El Paso Odessa Total	24,035,656 7,322,656 16,882,488 3,306,507 51,547,307	27,997,492 8,627,972 18,438,415 2,964,296 58,028,175	30,952,368 9,001,069 18,509,154 3,610,138 62,072,729	30,808,725 9,598,108 20,326,418 3,859,504 64,592,755	30,481,362 10,864,027 21,168,961 3,712,268 66,226,618	28,789,495 11,057,614 19,812,811 4,246,604 63,906,524	31,179,260 9,773,522 20,919,316 4,250,689 66,122,787	30,984,450 9,429,714 21,510,122 4,296,203 66,220,489	34,089,390 10,216,273 24,733,218 4,590,822 73,629,703	35,857,127 11,396,074 25,088,013 4,669,718 77,010,932	37,896,914 13,011,048 29,107,966 5,239,859 85,255,787	343,072,239 110,298,077 236,496,882 44,746,608 734,613,806
B. ADJUSTMENTS												
1. Total Amount Lubbock Amarillo El Paso Odessa Total						32,559,900 8,560,398 28,940,408 3,882,264 73,942,970	36,462,038 8,427,939 29,411,177 4,088,690 78,389,844	35,202,069 8,066,199 29,878,499 3,886,223 77,032,990	40,899,196 9,569,663 35,915,773 4,512,236 90,896,868	44,973,963 12,233,963 35,395,155 4,476,608 97,079,689	53,073,235 13,360,348 40,791,260 5,301,332 112,526,175	243,170,401 60,218,510 200,332,272 26,147,353 529,868,536
2. Non-Indigent Adjustments												
Lubbock Amarillo El Paso Odessa Total						15,626,121 2,604,776 4,817,567 497,196 23,545,660	18,756,646 2,115,952 5,647,579 793,613 27,313,790	21,335,363 2,215,606 6,468,593 1,074,929 31,094,491	24,821,728 2,955,537 8,421,899 1,513,507 37,712,671	27,542,638 4,434,076 12,634,633 1,650,473 46,261,820	33,389,636 4,907,045 14,316,169 1,870,432 54,483,282	141,472,132 19,232,992 52,306,440 7,400,150 220,411,714
C. BAD DEBT AMOUNT												
Lubbock Amarillo El Paso Odessa Total	3,496,948 281,995 6,069,528 609,277 10,457,748	5,992,618 572,639 11,433,742 320,197 18,319,196	3,196,978 601,233 7,929,382 435,302 12,162,895	5,373,814 457,002 19,127,634 468,392 25,426,842	12,005,992 2,265,923 17,639,466 1,409,508 33,320,889	12,513,574 2,127,774 16,696,352 1,422,924 32,760,624	7,621,187 755,626 10,929,500 871,039 20,177,352	6,748,517 1,423,710 11,122,735 1,437,042 20,732,004	7,836,577 1,414,994 12,532,844 1,298,179 23,082,594	7,696,097 1,054,772 11,483,439 1,352,790 21,587,098	6,301,066 2,309,323 10,127,779 1,380,863 20,119,031	78,783,368 13,264,991 135,092,401 11,005,513 238,146,273
D. UNCOMPENSATED CHARITY CARE												
Charges (Measure of actual effort) Lubbock Amarillo El Paso Odessa Total	25,972,322 6,592,285 26,419,799 4,119,462 63,103,868	30,436,103 9,391,525 29,596,495 3,840,003 73,264,126	37,919,984 10,306,939 32,373,296 4,618,637 85,218,856	39,563,257 11,754,805 38,945,936 5,307,410 95,571,408	24,289,635 10,809,912 33,981,562 5,144,591 74,225,700	22,747,788 10,912,997 29,545,890 5,383,947 68,590,622	23,287,415 10,810,563 29,829,439 5,410,228 69,337,645	23,739,455 10,990,884 33,181,399 4,923,093 72,834,831	26,575,567 12,229,229 39,354,117 5,031,268 83,190,181	27,564,874 13,265,879 38,076,352 5,292,739 84,199,844	29,347,593 15,603,119 40,408,915 5,465,643 90,825,270	311,443,993 122,668,137 371,713,200 54,537,021 860,362,351
2. Unreimbursed Charity Care Lubbock Amarillo El Paso Odessa Total	16,770,782 2,598,957 15,976,638 1,915,159 37,261,536	20,414,060 3,821,305 19,052,178 1,860,472 45,148,015	25,839,019 5,626,691 26,868,693 2,316,628 60,651,031	26,384,741 6,072,562 28,812,376 2,683,638 63,953,317	19,154,597 5,872,105 28,418,791 3,341,523 56,787,016	16,933,779 5,955,622 24,122,841 3,385,068 50,397,310	17,705,392 6,311,987 23,763,598 3,295,077 51,076,054	13,866,706 5,850,593 23,409,906 2,811,294 45,938,499	16,077,468 6,614,126 27,493,874 2,998,729 53,184,197	17,431,325 7,799,887 22,760,522 2,826,135 50,817,869	19,683,599 8,453,303 26,475,091 3,430,900 58,042,893	210,261,468 64,977,138 267,154,508 30,864,623 573,257,737

TEXAS TECH UNIVERSITY HEALTH SCIENCES CENTER SCHOOL OF MEDICINE

FACULTY PHYSICIAN PROVIDER PLANS	1992	1993	1994	1995	1996	1997	1998	1999	2000	2001	2002	Total
E. TOTAL NUMBER OF PATIENTS SERVED												
1. Number of Clinic Visits												
Lubbock	153,807	175,987	186,619	183,327	186,622	184,741	193,400	199,716	212,812	221,847	218,726	2,117,604
Amarillo	68,277	77,930	83,159	85,400	86,309	88,675	86,035	85,400	96,899	106,645	107,521	972,250
El Paso Odessa	165,450 32,053	153,554 31,128	165,620 40,670	174,709 41,858	196,555 42,705	204,597 40,776	212,133 38,028	206,485 38,880	210,813 37,997	206,926 40,122	232,462 48,616	2,129,304 432,833
Total	419,587	438,599	476,068	485,294	512,191	518,789	529,596	530,481	558,521	575,540	607,325	5,651,991
2. Number of Patients Served												
Lubbock	51,838	56,524	61,362	61,576	64,306	71,308	76,293	78,558	84,918	92,854	93.602	793.139
Amarillo*	28,162	27,893	29,696	28,226	33,132	37,525	35,402	32,208	33,766	33,843	33,645	353,498
El Paso	56,272	62,579	54,680	61,178	66,524	70,817	73,889	73,536	75,369	77,411	86,058	758,312
Odessa	8,536	8,778	10,837	9,679	9,906	13,842	13,912	14,539	14,312	15,181	15,511	135,033
Total	144,808	155,774	156,575	160,659	173,868	193,492	199,496	198,841	208,365	219,289	228,816	2,039,982
3. Number of Inpatients Served												
Lubbock			14,045	13,859	14,331	13,104	12,974	13,218	14,435	14,897	15,136	125,999
Amarillo			8,068	8,575	9,545	8,617	8,837	9,879	8,290	9,779	9,769	81,359
El Paso			21,099	21,697	20,882	17,246	17,201	16,244	17,358	17,234	19,351	168,312
Odessa			4,622	5,097	4,753	4,893	5,385	6,095	5,382	5,506	5,012	46,745
Total			47,834	49,228	49,511	43,860	44,397	45,436	45,465	47,416	49,268	422,415
2. INDIGENT PATIENTS: 1992-2002												
2. INDIGENT PATIENTS. 1992-2002												
A. NUMBER SERVED												
1. Number of Indigent Visits												
Lubbock	96,238	104,803	116,851	111,765	73,750	66,713	70,662	71,607	73,343	81,062	83,371	950,165
Amarillo*	35,640	39,746	51,190	56,483	56,857	65,439	57,387	62,526	41,392	51,154	54,844	572,658
El Paso	83,028	93,158	87,900	104,449	93,858	83,273	91,150	101,102	125,318	127,837	146,907	1,137,980
Odessa	21,606	22,055	27,362	31,090	30,056	24,984	21,758	21,094	20,657	19,665	23,094	263,421
Total	236,512	259,762	283,303	303,787	254,521	240,409	240,957	256,329	260,710	279,718	308,216	2,924,224
2. Number of Indigents Served												
Lubbock	26,415	27,983	31,183	28,335	19,486	18,450	19,110	19,299	21,530	23,665	25,304	260,760
Amarillo*	16,193	19,664	22,305	22,421	23,067	26,179	22,047	14,309	10,704	11,113	12,679	200,681
El Paso	19,375	21,268	22,617	28,786	27,596	25,040	26,134	27,018	34,720	40,378	42,511	315,443
Odessa	4,817	5,366	6,263	5,852	5,358	6,949	6,408	6,144	6,231	5,563	6,367	65,319
Total	66,800	74,281	82,368	85,394	75,507	76,618	73,699	66,770	73,185	80,719	86,861	842,203

TEXAS TECH UNIVERSITY HEALTH SCIENCES CENTER SCHOOL OF MEDICINE

FACULTY PHYSICIAN PROVIDER PLANS	1992	1993	1994	1995	1996	1997	1998	1999	2000	2001	2002	Total
3. MEDICAID REIMBURSEMENT: 1992-200)2											
A. TOTAL BILLINGS												
Lubbock Amarillo El Paso Odessa Total	15,187,442 5,062,546 15,826,705 3,923,663 40,000,356	17,401,000 7,086,378 21,577,017 3,606,720 49,671,115	21,125,301 7,584,633 20,190,376 4,077,584 52,977,894	22,311,137 8,591,689 29,495,977 4,658,759 65,057,562	20,134,465 9,785,426 27,177,179 4,548,454 61,645,524	18,995,511 10,209,202 22,794,090 4,949,689 56,948,492	19,217,459 10,042,340 23,172,510 4,942,695 57,375,004	19,070,906 10,219,609 24,848,146 4,588,880 58,727,541	21,349,309 11,284,500 28,835,204 4,491,407 65,960,420	21,582,157 11,877,959 28,066,965 4,867,208 66,394,289	22,997,452 14,082,990 31,295,710 4,925,172 73,301,324	219,372,139 105,827,272 273,279,879 49,580,231 648,059,521
B. AMOUNT RECEIVED												
Lubbock Amarillo El Paso Odessa Total	6,857,390 3,093,724 8,706,009 2,043,047 20,700,170	7,288,736 3,793,310 9,671,802 1,892,212 22,646,060	8,676,265 4,222,634 10,906,741 2,133,169 25,938,809	8,498,614 4,291,115 11,279,849 2,336,439 26,406,017	8,115,709 4,780,812 10,866,487 2,101,065 25,864,073	6,717,246 5,077,710 9,161,718 2,409,078 23,365,752	7,320,239 4,424,560 9,410,166 2,086,656 23,241,621	7,260,325 4,470,035 9,833,393 2,089,226 23,652,979	8,558,875 4,765,541 10,895,311 1,914,866 26,134,593	8,068,655 4,604,725 11,269,212 1,944,252 25,886,844	8,032,084 5,125,574 12,066,011 2,199,768 27,423,437	85,394,138 48,649,740 114,066,699 23,149,778 271,260,355
C. NUMBER OF MEDICAID CLIENTS												
1. Number of Medicaid Visits Lubbock Amarillo* El Paso Odessa Total	51,021 33,124 45,481 18,388 148,014	57,751 28,588 57,230 18,444 162,013	67,289 29,674 60,662 22,572 180,197	74,673 33,106 79,560 26,550 213,889	63,507 33,885 84,218 27,261 208,871	55,975 36,925 71,416 23,655 187,971	59,643 35,723 78,155 20,515 194,036	59,493 55,895 81,899 19,806 217,093	61,726 38,401 88,928 18,538 207,593	66,129 45,740 87,016 18,716 217,601	66,252 47,779 98,328 18,909 231,268	683,459 418,840 832,893 233,354 2,168,546
2. Number of Medicaid Served Lubbock Amarillo* El Paso Odessa Total	14,261 9,903 9,703 4,153 38,020	16,707 8,904 17,014 4,705 47,330	18,827 9,749 14,275 5,205 48,056	18,782 16,471 21,938 4,885 62,076	17,223 17,896 24,984 4,859 64,962	16,006 20,002 21,733 6,424 64,165	16,398 18,290 22,961 5,943 63,592	16,816 10,725 22,994 5,958 56,493	18,738 9,528 27,975 5,627 61,868	20,293 9,451 28,494 5,199 63,437	21,009 10,527 29,318 4,762 65,616	195,061 141,446 241,389 57,719 635,615

^{*}Revisions have been made to FY 2000 and 2001 visits and patients served numbers due to business operation changes at the Amarillo campus.

PERFORMANCE MEASURES

TEXAS TECH UNIVERSITY HEALTH SCIENCES CENTER PERFORMANCE MEASURES

MEASURE	FY 2001	FY 2002
MEDICAL EDUCATION		
Percent of students passing parts 1 or 2 of the national licensing exam on the first attempt	92.0%	92.00%
Percent of graduates entering a primary care residency	50.0%	45.00%
Percent of graduates practicing primary care in Texas	29.6%	26.30%
Percent of graduates practicing primary care in a Texas under-served area	4.8%	4.44%
Percent of residency completers practicing in Texas	42.9%	49.20%
Total gross charges for unsponsored charity care provided by faculty	50,817,869	58,042,893
Total gross charges for patient care (excluding unsponsored charity care) provided by faculty	148,540,678	160,933,964
Outpatient-related charges as a percent of all charges by faculty	55.0%	56.00%
Percent of charges to managed care contracts by faculty	22.0%	21.00%
Medical School enrollment	484	487
Minority admissions as a percent of total M.D./D.O. admissions	10.8%	11.72%
Total number of residents	508	508
Minority residents as a percent of total residents	18.9%	23.60%
Minority graduates as a percent of total M.D./D.O. graduates	9.2%	3.42%
Total number of outpatient visits	753,063	775,725
Total number of inpatient days	157,149	196,665

MEASURE	FY 2001	FY 2002
GRADUATE BIOMEDICAL SCIENCE EDUCATION		
Graduate School enrollment	79	97
ALLIED HEALTH EDUCATION		
Percent of graduates passing the certification / licensure exam on the first attempt	90.0%	94.00%
Percent of graduates who are licensed or certified in Texas	84.9%	91.00%
Allied Health enrollment	482	549
NURSING EDUCATION		
Percent of BSN graduates passing the national licensing exam on the first attempt in Texas	96.9%	92.86%
Percent of BSN graduates who are licensed in Texas	92.1%	93.98%
Percent of MSN graduates granted Advanced Practice Status in Texas	56.3%	75.00%
Nursing School enrollment	430	436
PHARMACY EDUCATION		
Percent of graduates passing the national licensing exam on the first attempt	98.3%	100.00%
Percent of graduates who are licensed in Texas	N/A	91.37%
Pharmacy School enrollment	326	324
CONDUCT RESEARCH		
Total external research expenditures	8,145,961	12,529,674
Research expenditures as a percent of state appropriated expenditures	8.58%	13.55%
Research expenditures as a percent of state appropriations for research	309.97%	513.68%
INSTITUTIONAL SUPPORT		
Administrative Cost	5.83%	3.73% *

^{*} Note: Method for accounting administrative cost changed in FY 2002.

MEASURE	FY 2001	FY 2002
INSTITUTIONAL UNIQUE MEASURES		
Rural admissions as a percent of total admissions to degree programs (all schools)	20.6%	N/A *
Annual event hours of distance education	62,257	86,958
Total value of lost or stolen property	N/A **	\$8,920.32
Lost or stolen property as a percent of total inventory	N/A **	0.0272%
Percentage change in revenue from competitive federal and state research grants	25.4%	N/A *
ALL SCHOOLS		
Total number of post-doctoral research trainees	32	31
Minority admissions as a percent of total first-year admissions	15.4%	15.30%
Total number of degrees or certificates awarded	478	559
Minority graduates as a percent of total graduates	11.2%	10.78%

^{*} Note: Effective FY 2002, this performance measure was no longer reported. ** Note: This performance measure did not exist until FY 2002.